



Bahasa Inggris Think Globally Act Locally



Hak Cipta © 2018 pada Kementerian Pendidikan dan Kebudayaan Dilindungi Undang-Undang

Disklaimer: Buku ini merupakan buku siswa yang dipersiapkan Pemerintah dalam rangka implementasi Kurikulum 2013. Buku siswa ini disusun dan ditelaah oleh berbagai pihak di bawah koordinasi Kementerian Pendidikan dan Kebudayaan, dan dipergunakan dalam tahap awal penerapan Kurikulum 2013. Buku ini merupakan "dokumen hidup" yang senantiasa diperbaiki, diperbaharui, dan dimutakhirkan sesuai dengan dinamika kebutuhan dan perubahan zaman. Masukan dari berbagai kalangan yang dialamatkan kepada penulis dan laman http://buku.kemdikbud.go.id atau melalui email buku@kemdikbud.go.id diharapkan dapat meningkatkan kualitas buku ini.

Katalog Dalam Terbitan (KDT)

Indonesia. Kementerian Pendidikan dan Kebudayaan. Bahasa Inggris, Think Globally Act Locally / Kementerian Pendidikan dan Kebudayaan.--. Edisi Revisi Jakarta : Kementerian Pendidikan dan Kebudayaan, 2018. vi, 218 hlm. : ilus. ; 25 cm. Untuk SMP/MTs Kelas IX ISBN 978-602-282-976-8 (jilid lengkap) ISBN 978-602-282-979-9 (jilid 3) 1. Bahasa Inggris -- Studi dan Pengajaran I. Judul II. Kementerian Pendidikan dan Kebudayaan 420 Penulis : Siti Wachidah, Asep Gunawan, dan Diyantari Penelaah : Lestari Manggong, Wawan Gunawan dan Ouikurema Purwati Pe-review : Siti Yuliana Penyelia Penerbitan : Pusat Kurikulum dan Perbukuan, Balitbang, Kemendikbud

Cetakan Ke-1, 2015 (ISBN 978-602-1530-61-0) Cetakan Ke-2, 2018 (Edisi Revisi) Disusun dengan huruf Myriad Pro, 11 pt.

Kata Pengantar

Bahasa Inggris adalah bahasa utama dalam komunikasi antarbangsa dan pergaulan dunia. Makin datarnya dunia dengan perkembangan teknologi informasi dan komunikasi menyebabkan pergaulan tidak dapat lagi dibatasi oleh batas-batas negara. Kurikulum 2013 menyadari peran penting bahasa Inggris tersebut.

Kurikulum 2013 dirancang untuk menyongsong model pembelajaran abad ke-21. Di dalamnya terdapat pergeseran pembelajaran dari siswa diberi tahu menjadi siswa mencari tahu dari berbagai sumber belajar melampaui batas guru dan satuan pendidikan. Peran bahasa Inggris dalam model pembelajaran seperti itu menjadi sangat sentral mengingat lebih banyak sumber belajar yang menggunakan bahasa Inggris dibandingkan bahasa lainnya.

Sejalan dengan peran di atas, pembelajaran Bahasa Inggris untuk SMP/MTs Kelas IX ini disusun untuk meningkatkan kemampuan berbahasa Inggris para siswa. Penyajiannya menggunakan pendekatan pembelajaran berbasis teks, baik lisan maupun tulis dengan menempatkan bahasa Inggris sebagai sarana berkomunikasi, berpikir, dan mengolah rasa. Pemahaman terhadap jenis, kaidah, dan konteks suatu teks ditekankan sehingga memudahkan siswa menangkap makna yang terkandung dalam suatu teks dan menyajikan informasi, gagasan, pikiran, dan perasaan dalam bentuk teks secara kontekstual sehingga mudah dipahami orang lain. Komunikasi yang disajikan di sini adalah komunikasi seharihari. Bagi beberapa sekolah dan daerah yang telah mengajarkan bahasa Inggris mulai dari kelas-kelas akhir SD/MI, materi yang disajikan perlu diperkaya dengan materi tambahan yang disesuaikan dengan kemampuan siswa, walaupun struktur pembelajarannya tetap mengacu pada model yang ada dalam buku ini.

Sebagai bagian dari Kurikulum 2013 yang menekankan pentingnya keseimbangan kompetensi sikap, pengetahuan, dan keterampilan, kemampuan berbahasa Inggris dibentuk melalui pembelajaran berkelanjutan. Pembelajaran model ini dimulai dengan peningkatan kompetensi pengetahuan tentang jenis, kaidah, dan konteks suatu teks, dilanjutkan dengan kompetensi keterampilan menyajikan suatu teks tulis dan lisan, baik terencana maupun spontan dengan pelafalan dan intonasi yang tepat. Pembelajaran berkelanjutan ini bermuara pada pembentukan sikap kesantunan berbahasa.

Buku ini menjabarkan usaha minimal yang harus dilakukan siswa untuk mencapai kompetensi yang diharapkan. Sesuai dengan pendekatan yang digunakan dalam Kurikulum 2013, siswa diajak untuk berani mencari sumber belajar lain yang tersedia dan terbentang luas di sekitarnya. Peran guru dalam meningkatkan dan menyesuaikan daya serap siswa dengan ketersediaan kegiatan pada buku

iii

ini sangat penting. Guru dapat memperkayanya dengan kreasi dalam berbagai bentuk kegiatan lain yang sesuai dan relevan yang bersumber dari lingkungan sosial dan alam.

Buku ini sangat terbuka terhadap masukan dan akan terus diperbaiki untuk penyempurnaan. Oleh karena itu, kami mengundang para pembaca untuk memberikan kritik, saran dan masukan guna perbaikan dan penyempurnaan buku ini. Atas kontribusi tersebut, kami mengucapkan terima kasih. Mudahmudahan kita dapat memberikan yang terbaik bagi kemajuan dunia pendidikan dalam rangka mempersiapkan generasi seratus tahun Indonesia Merdeka (2045).

Tim Penulis



DAFTAR ISI

Kata Pengantar	iii
Daftar Isi	v

First Semester

Chapter I.	Congratulations!	1
Chapter II.	Let's live a healthy life!	17
Chapter III.	Be healthy, be happy	33
Chapter IV.	This is how you do it!	53
Chapter V.	Everybody is always in the middle of something	79
Chapter VI.	We have been to an orphan home.	
	We went there last Sunday	107

Second Semester

Chapter VII.	Sangkuriang	131
Chapter VIII.	They are made in Indonesia	145
Chapter IX.	What is it?	165
Chapter X.	Come and visit us!	191
Chapter XI.	You can always come back home	203

References	209
Profil Penulis	213
Profil Penelaah	216
Profil Editor	217
Profil Ilustrator	218

•

.



CHAPTER Congratulations!

Story Telling Competition, August 17, 2014

We will learn:

- to express hopes and wishes to others, and
- to congratulate others on their fortunes and achievements,

in order to keep good personal relationship with them.




We will play the roles of the speakers in the pictures.

Here are what we will do. **First**, we will listen carefully to our teacher reading the conversation. **Second**, we will repeat the conversation after him/her, sentence by sentence. **Then**, in groups we will play the roles of the speakers in the conversation.

We will say the sentences loudly, clearly, and correctly.

The winner of the story-telling competition in this class is Lina. Congratulations, Lina!



Congratulations, Lina!



Lina, you are a very good story teller. I'm sure you will win the school's story-telling competition. Good luck!



Thank you, Edo.

Congratulations on being the champion of the class, Lina! I hope you will be the winner of the school's competition, too.

Thanks. I hope so, too.

Lina, I'm happy for you. Congratulations! I hope you win the first prize in the school's competition.



Bahasa Inggris / Think Globally Act Locally



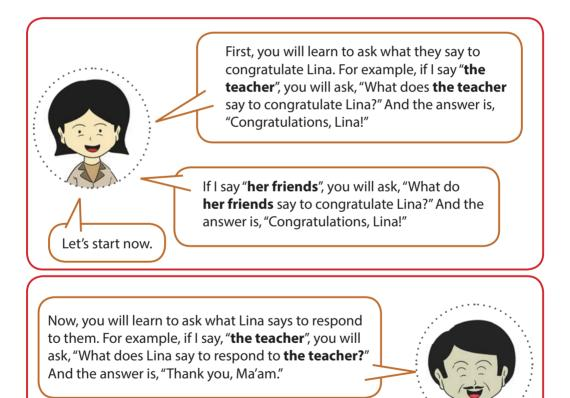


4



We will learn to ask and answer questions.

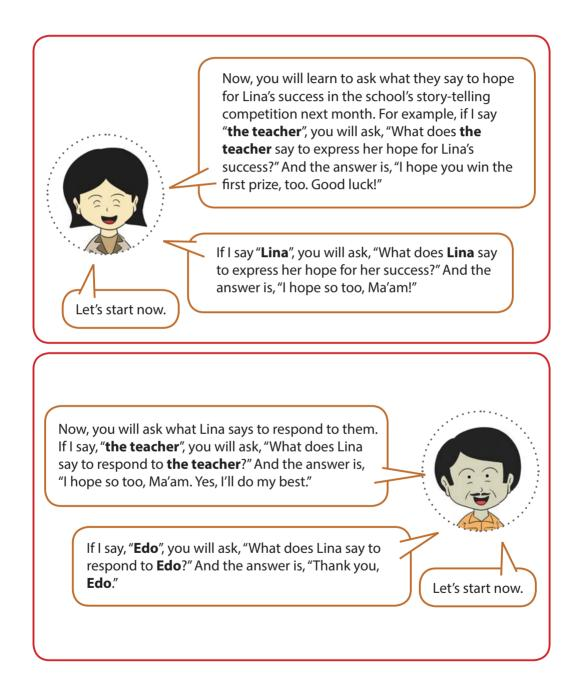
Here are what we will do. **First**, we will listen carefully and repeat the examples after the teacher. **Then**, we will do the activity loudly, clearly, and correctly.



If I say, "**everybody**", you will ask, "What does Lina say to respond to **everybody**?" And the answer is, "Thank you, everybody."

Let's start now.





Kelas IX SMP/MTs

6

Collecting Information

We will read some other situations. Dayu, Siti, Lina, Edo, Beni, and Udin congratulate and express their hopes for others' success. We will complete the conversations for them.



Here are what we will do. We will work in groups. **First**, we will read the situations carefully. **Second**, we will discuss and decide what the speaker in each conversation would say. **Third**, every one of us will handwrite the conversations on a piece of paper. **Finally**, we will play the roles of the speakers in the conversation.

We will use a dictionary. We will spell the words and use the punctuation marks correctly. While we are writing, we will say the sentences loudly, clearly, and correctly. If we have any problems, we will go to our teacher for help.

Here is the situation that we will read.

Lina has just got the result of her Math test. She is waiting for the result of her English test. Dayu congratulates her on the result of her Math test and hopes that she gets an A for the English test, too.

The conversation:

Lina: "Thank God, I've got an A for my Math test. But, I don't know the result of my English test, yet."

Dayu:



Here is what we handwrite on our paper.

Lina has just got the result of her Math test. She is waiting for the result of her English test. Dayu congratulates her on the result of the Math test and hope that she gets an A for the English test, too.

The conversation:

Lina: "Thank God, I've got an A for my Math test. But, I don't know the result of my English test, yet." Dayu: "Congratulations on the result of your Math test! I hope you get an A for the English test, too."

Situation 2:

Dayu is going to participate in a bike race to celebrate the Independence Day. Siti shows her hope that Dayu will get a prize.

The conversation:

Dayu: "Siti, wish me luck. I will take part in a bike race to celebrate the Independence Day."

Siti:

Situation 3:

Edo's father has given him permission to go hiking. Beni is happy for him and expresses his hope that he will have a safe trip.

The conversation:

Edo: "Thank God. Finally my father gives me permission to go hiking."

Beni:

8



Situation 4:

Lina tells Udin that she will get a scholarship from the government to finish her school. Udin congratulates her and wishes her for the best with her studies.

The conversation:

Lina: "Udin, I will get a scholarship from the government to finish my school."

11

Udin:

Situation 5:

Beni has fulfilled all the requirements to run for the OSIS Chairman. Udin is happy for him and hopes that he will be the next OSIS Chairman.

The conversation:

....

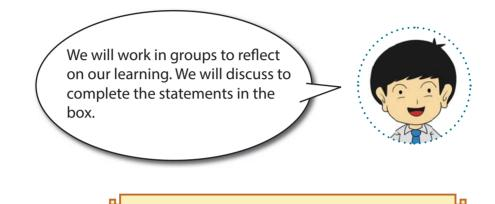
Beni: "The vice principal said that I met all the requirements to run for the OSIS Chairman."

Udin:

"

"





No	ow I know it is important	
•	to say "	

" to people on their success, achievements, and good fortunes.

• to say "__

to pray for other people's success, achievements, and good fortunes.



We will learn to give a compliment when we congratulate others on their success or achievements. We will play the roles of the speakers in the pictures.

Here are what we will do. We will work in groups. **First**, we will read each conversation carefully. **Second**, we will learn to say the words and sentences correctly and meaningfully. **Finally**, we will play the roles of the speakers in the conversations.

We will say the sentences loudly, clearly, and correctly.







Kelas IX SMP/MTs

12



We will read some other situations. We will complete the conversations for them.



Here are what we will do. We will work in groups. **First**, we will read the situations carefully. **Second**, we will discuss and decide what the speakers in each conversation would say. **Third**, every one of us will handwrite the conversations on a piece of paper. **Finally**, we will play the roles of the speakers in the conversations.

We will use a dictionary. We will spell the words and use the punctuation marks correctly. While we are writing, we will say the sentences loudly, clearly, and correctly. If we have any problems, we will go to our teacher for help.

Here is the situation that we will read.

Siti has just made a very beautiful handycraft from *pandan* leaves. Beni praises her craft and hope that she win the national crafts competition.

Beni:

Edo: "

"Thank you. I hope so, too."



Here is what we handwrite on our paper.

Siti has just made a very beautiful handycraft from pandan leaves. Beni praises her craft and hope that she win the national crafts competition.

Beni: "That's a very beautiful handycraft.

I'm sure you will win the national crafts competition."

Edo: "Thank you. I hope so, too."

Situation 2:

Lina has just finished drawing a picture of Mrs. Ani, her English teacher. She will present it to her on her birthday. Siti praises the picture and she's sure that Mrs. Ani will like it.

Siti:

Beni: "Thanks. I hope so, too."

Situation 3:

Udin has just finished making fried tofus for his friends. Dayu says that they look yummy and she's sure that everybody will like them.

Dayu:

Siti: "Thank you. I hope so, too."



Situation 4:

Beni has just finished mopping the floor of the health unit. Mr. Dani praises him. He also thanks him for that.

Mr. Dani: "_____ Beni: "You are welcome."

Situation 5:


Siti has just finished practicing singing. She will sing in the celebration of Kartini Day. Dayu praises her that she sings like a real singer, and she will get a big around of applause for that.

Siti:

Dayu: "Thank you. That's very nice of you."



In our journal, every one of us will handwrite our reflection on our learning process. We will use English or Bahasa Indonesia.



My Journal

I have just learnt to

The activities I like most were

The activities I found most difficult were

What I need to do better is/are

16

Kelas IX SMP/MTs

CHAPTER Let's live a healthy life!



We will learn:

- to state the purpose or intention to do something, and
- to agree or disagree with a suggestion or an idea.





We will play the roles of the speakers in the pictures. Today Dayu is having a diarrhea. She's too weak, so she's staying home. After class, Udin, Lina, Beni, Edo, and Siti visit her at home.

Here are what we will do. First, we will listen and
repeat the conversation after the teacher, sentence by
sentence. Then, in our groups we will play the roles of the speakers in the conversation.

We will say the sentences loudly, clearly, and correctly.



Kelas IX SMP/MTs



Siti:	"Hi Dayu, have you taken any medicine, yet?"
Dayu:	"Yes, I have. But it only helps a little."
Siti:	"Maybe you just have to take some rest in order to get well soon."
Dayu:	"You are right. In fact, I have been to the toilet many times today."
Edo:	"Poor you. You need to drink a lot of water so that you will not get dehydrated."
Dayu:	"This is a good lesson for me. I never care about what I eat."
Udin:	"Right. Guys, don't forget to wash your fruits and vegetables before you eat them so you will not take any germs into your tummy."
Dayu:	"Yes, Boss. You are right. We should always clean our food well. I should be more careful now."
Lina:	"Dayu, you look very pale. I think you need to see the doctor soon in order to get help. Don't take diarrhea lightly."
Dayu:	"No, of course not. Actually, My mom is on her way from the office to take me to the hospital."
Siti:	"Good. We'll help you to get ready now."



We will work in groups. We will learn to read to each other Siti's, Edo's, Lina's, and Udin's advice to be healthy.

Here are what we will do. **First**, we will listen carefully to our teacher reading each of the texts. **Second**, we will repeat the advices after the teacher, sentence by sentence. **Then**, in groups we will learn to read each of the students' advices to each other.

We will say the sentences loudly, clearly, and correctly.



We should eat enough vegetable, fruit, rice, meat, egg, fish, tofu, and *tempe* **to** be healthy. We should eat well **in order not to** get sick easily. Don't skip breakfast. We should eat breakfast to have energy to do our activities during the day.

Kelas IX SMP/MTs



Observing & Asking Questions



Regular exercise is good for your health, too. We can jog **to** have stronger lungs. We can also swim **in order to** have strong muscles. Swimming is also good **to** stay in shape. Remember, always do a warm up before doing any exercise so that you will not get muscle injury.



Many kinds of instant foods are not good for your health. They contain dangerous chemicals, like MSG, preservatives, and artificial colours. We should not eat too much instant foods **so that** we will not get serious diseases. **In order to** stay healthy, we should eat a lot more healthy home-made foods.





In order to be healthy we should keep our home and school clean. We should sweep and mop the floors to get rid of dirt. We have to clean our bath tub regularly so that mosquitoes don't lay their eggs there. We should wash the dishes right away after meals in order not to get harmful bacteria.

22



The activity is an oral drill, and we will do it fast. To do the activity, we have to remember all the advices given by Siti, Edo, Lina and Udin.




Here are what we will do. **First**, the teacher will state the advice. We will listen to it carefully. **Then**, we will state the purpose to complete the sentence.

We will say the sentences loudly, clearly, and correctly.





We will learn to ask questions about the purpose of doing or not doing something: what you should do or should not do something for?



Here are what we will do. We will work in groups. We will use Siti's, Edo's, Lina's and Udin's advice to be healthy. **First**, we will read the advice carefully. **Second**, we will discuss and decide the question of what we should do the advice for. **Third**, every one of us will handwrite the complete statements on a piece of paper.

We will use a dictionary. We will spell the words and use the punctuation marks correctly. While we are writing, we will say the sentences loudly, clearly, and correctly. If we have any problems, we will go to our teacher for help.

<u>Siti's ad</u>	vice	
Dialogu	ie 1	
Lina:	<i>u</i>	?"
Siti:	"To be healthy."	
Dialogu	ie 2	
Udin:	II	?"
Siti:	"So that we have energy to do our activitie day."	es during the

Kelas IX SMP/MTs

24



Here is what you hand-write on your paper.

<u>Siti's advice</u>

Dialogue 1

Lina:	"What for do we need to eat various kinds of healthy
	food?"
Siti:	"To stay healthy."

Dialogue 2

Udin: "What should we have breakfast for?"	, "
--	-----

Siti:	"So that we have energy to do our activities during the
	day."

Edo's advice

Dialogue 1

Dayu:	и	?"
Udin:	"To have stronger lungs."	

Dialogue 2

Beni:	и	?'
Udin:	"So that we have strong muscles."	

Dialogue 3

Siti:	u	_?"
Udin:	"In order to avoid muscle injury."	

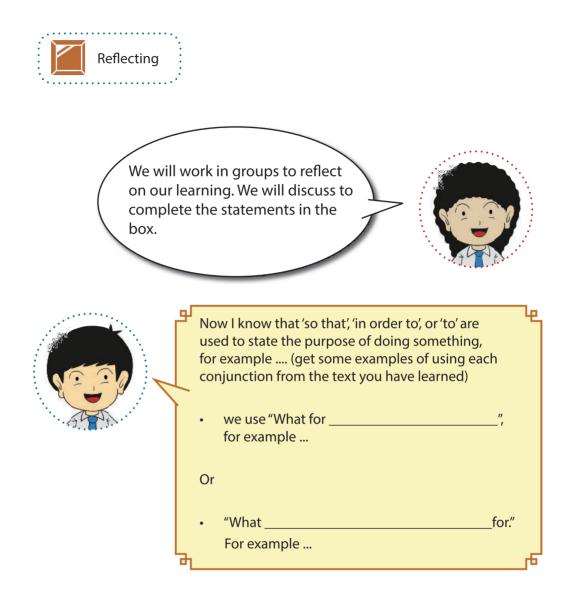


Lina's advice				
Dialogu	e 1			
Siti:	"	?"		
Lina:	"In order not to get serious disease."			
Dialogu	e 2			
Edo:	II	?"		
Lina:	"So that we will stay healthy."			
<u>Udin's a</u>	<u>dvice</u>			
Dialogu	e 1			
Siti:	и	?"		
Edo:	"So that we will stay healthy."			
Dialogu	e 2			
Dayu:	<i>u</i>	?"		
Edo:	"In oder to get rid of dirt."			
Dialogu	e 3			
Lina:	"	?"		
Edo:	"So that there are no mosquitoes in our house."			
Dialogu	e 4			
Beni:	"	?"		
Edo:	"In order not to get harmful bacteria."			

.

• • • • • • • • • • • • • •

26 Kelas IX SMP/MTs





Collecting Information

We will work in groups. We will discuss to decide what to do and not to do in (1) the kitchen, (2) the library, and (3) in the market, and state the purposes.



Here are what we will do. **First**, we will write down what to and not to do in each place, with the purposes. Here we can use English or Bahasa Indonesia. **Second**, we will discuss to state each sentence in English. **Third**, every one of us will handwrite the sentences on a piece of paper. **Finally**, we will present our group's work to the class orally.

We will use a dictionary. We will spell the words and use the punctuation marks correctly. While we are writing, we will say the sentences loudly, clearly, and correctly. If we have any problems, we will go to our teacher for help.



We will work in groups. We will learn to agree or disagree with a suggestion or an idea.

Here are what we will do. **First**, we will listen to the teacher reading each conversation carefully. **Second**, we will repeat the conversation after the teacher, sentence by sentence. **Then**, in the groups we will play the roles of the speakers in the conversations.

We will say the sentences loudly, clearly, and correctly.

Conversation 1

Lina:	"I don't feel well. I'm catching a cold."
Udin:	"You should go to the doctor."
Beni:	"I don't think that's a good idea. Just take a good rest and drink a lot of water, Lina."
Siti:	"I agree with Udin. You should go to the doctor, Lina. You look very pale. I think you need to take medicine."
Edo:	"I don't agree with you, Siti. Too much medicine is not good. Lina, just take a rest, drink a lot of water, and eat only healthy food."
Dayu:	"I think the best to do is go home, Lina. Your mom and dad know better what you should do."



Conversation 1

Udin:	"I feel so sleepy and bored. Let's stop working for a while to get some fresh air outside."	
Dayu:	"I don't think that's a good idea. Let's finish our text first, and then we'll go out and have <i>bakso</i> in Pak Man."	
Beni:	"I agree with Dayu. Udin, please go back to work so that we can finish the text before lunch."	
Siti:	"Udin, to feel better, drink a big glass of water and then have a little exercise here."	
Edo:	"You are right, Siti. We are too serious and we don't care with our health. Let's drink and then have some exercises here."	
Lina:	"I agree with Siti and Edo. Come on everybody. Stand up, and drink a lot of water. Then, come here to stretch up and have a little exercise for just two minutes."	
Udin:	"That's a smart idea. Everybody, let's stop working for a while to have some exercise. You lead us, Lina!"	

.

.



We will find from the two conversations the students' suggestions and the statements of agreement and disagreement with each of them. We will use a table to do the activity.



Here are what we will do. We will work in groups. **First**, we will study the examples carefully. **Second**, we will discuss and fill in the tables like the examples. **Finally**, every one of us will handwrite the work on a piece of paper.

We will use a dictionary. We will spell the words and use the punctuation marks correctly. While we are writing, we will say the sentences loudly, clearly, and correctly. If we have any problems, we will go to our teacher for help.

No	Advice	Agreement or Disagreement			
No.	Advice	+	-		
1.	You should go to the doctor.			l don't think that's a good idea.	
2.	Just take a good rest and drink a lot of water, Lina.			l agree with Udin.	



In our journal, every one of us will handwrite our reflection on our learning process. We will use English or Bahasa Indonesia.



My Journal

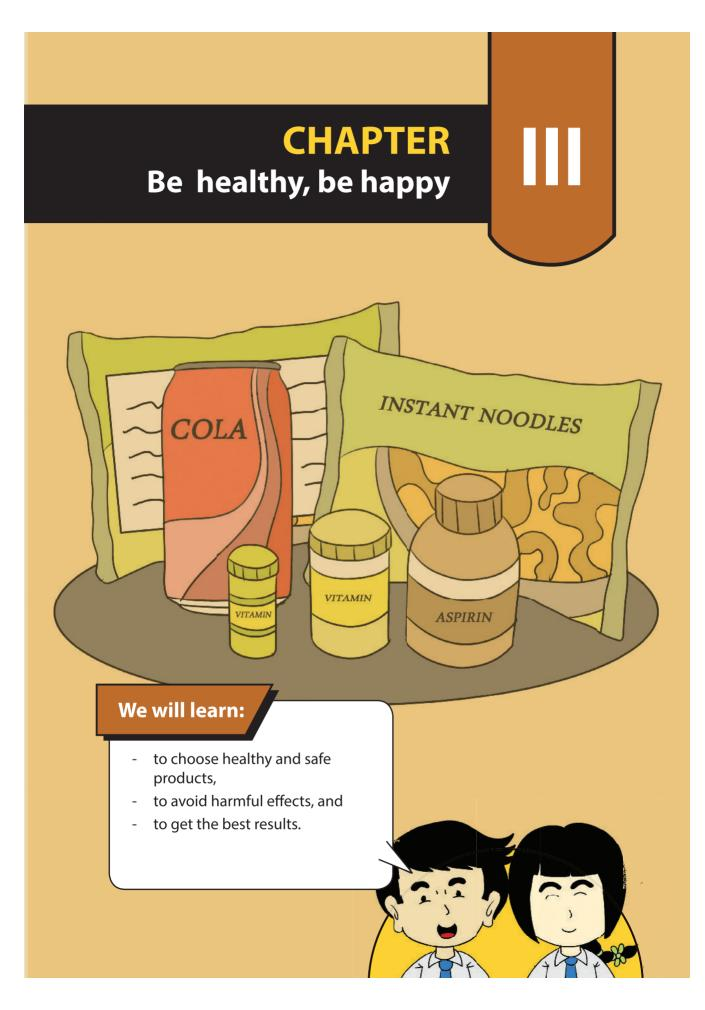
I have just learnt to

The activities I like most were

The activities I found most difficult were

What I need to do better is/are

Kelas IX SMP/MTs






We will look closely at the label of cough syrup 'Pinux' and the label of pain reliever 'Sipalas'. The labels provide different kinds of information about the drugs. We will use an analysis table to find them.



Here are what we will do. We will work in groups. **First**, we will study the examples carefully and copy them in the notebook. **Second**, we will discuss and fill in the tables with the facts stated on the labels, like the examples. **Finally**, every one of us will handwrite the analysis in the notebook or type it on the computer.

We will say the sentences loudly, clearly, and correctly.





Keep away from Children

NO.	FACTS	AVAILABLE?	STATEMENTS
1	Brand of drug	Yes	Pinux
2	Name of drug	Yes	Children's cough syrup
3	Description	Yes	Cough mixture of formula 440
4	Content/Amount	Yes	75 ml
5	Use(s)	No	Not available
6	Directions to use & dosage	Yes	Use medicine according to physician's instructions.
7	Directions to store	Yes	 Keep it in moderate temperature. Keep away from children.
8	Expiration date	No	Not available

Bahasa Inggris / Think Globally Act Locally

. .					estions
•	-	\sim			

Drug Facts

Active Ingredie Acetaminophen 160	ents (in each 5 mL = 1 teaspoonful)
Purpose Pain reli	
	elieves minor aches and pains due to:
	lu - headache - sore throat - toothache -
Temporarily reduces	
Warnings	
	f sore throat is severe, persists for more than 2 days,
is accompanied or fol consult a doctor prom	lowed by fever, headache, rash, nausea or vomiting,
	any other products containing acetaminophen
	s product - do not exceed recommended dose
	sk a doctor if - new symptoms occur - redness or swelling
	worse or lasts for more than 5 days - fever gets worse or lasts
Keep out of rea	
Overdose warn cause liver damage. I	ing: taking more than the recommended dose (overdose) may in case of overdose, get medical help or contact a poison way. Quick medical attention is critical even if you do not notice
	ot take more than directed (see overdose warning) - if needed,
	nours or as directed by a doctor - do not give more than 5 doses
children under 2 year	rs (under 24 lbs) - ask a doctor
children 2-3 years (24	I-35 lbs) - 1 teaspoonful (5 ml)
children 4-5 years (36	5-47 lbs) - 1 1/2 teaspoonful (7.5 ml)
children 6-8 years (48	3-59 lbs) - 2 teaspoonful (10 ml)
	60-71 lbs) - 2 1/2 teaspoonful (12.5 ml)
	-95 lbs) - 3 teaspoonful (15 ml)
adults & children 12 v	vears & older - 4 teaspoonful (20 ml)

Other information store at room temperature 20-25°C (68-77°F) Inactive ingredients: citric acid, D&C red no.33, FD&C red no.40, cherry flavour, methylparaben, propylene glycol, saccharin sodium, sodium benzoate and purified water Questions: 888-974-5279

SIPALAS

.

.

Acetaminophen Liquid **PAIN RELIEVER - FEVER REDUCER**

Alcohol Free Aspirin Free Sugar Free

473 ml DO NOT USE IF TAMPER EVIDENT SAFETY SEAL AROUND CAP IS BROKEN OR MISSING



NO.	FACTS	AVAILABLE?	STATEMENTS
1	Brand of drug	Yes	Sipalas
2	Name of drug	Yes	Acetaminophen Liquid
3	Description	Yes	 Pain reliever Fever reducer Alcohol free Aspirin free Sugar free
4	Content/Amount		
5	Use(s)		
6	Directions to use & dosage		
7	Directions to store		
8	Expiration date		

36

Kelas IX SMP/MTs



Observing & Asking Questions

We will do the same activity with two other labels. With the same table, we will find the different kinds of facts available on the labels of Anidan and Sina-Spritz.

Here are what we will do. We will work in groups. **First**, we will discuss and fill in the tables with the facts stated on each label. **Then**, every one of us will handwrite the work on a piece of paper.

We will use a dictionary. We will spell the words and use the punctuation marks correctly. While we are writing, we will say the sentences loudly, clearly, and correctly. If we have any problems, we will go to our teacher for help.

ANIDAN

PARACETAMOL TABLETS

FOR RELIEF FROM:	
Cold and flu symptoms	Toothache
Feverishness	Period pain
Aches & pains	Rheumatic pain
Headache	Neuralgia
Migraine	Sore throat

Do not take with any other paracetamol containing products

Immediate medical advice should be sought in the event of an overdose even if you feel well

KEEP ALL MEDICINES DUT OF THE SIGHT & REACH of Childern

Contains Paracetamol

EACH TABLET CONTAINS Paracetamol Ph Eur 500 mg

DOSAGE:

Adults, the eldery and young people aged 12 years or over: Take 2 tablets with a drink of water. Repeat every 4 hours as required. DO NOT TAKE MORE THAN 8 TABLETS IN 24 HOURS

Children 6 to 12 years of age: Take 1/2 to 1 tablet with a drink of water. Repeat every 4 hours as required. DO NOT TAKE MORE THAN 4 TABLETS IN 24 HOURS

If symptoms persist for more than 3 days, consult your doctor.

DO NOT GIVE TO CHILDREN AGED UNDER 6 YEARS





ENHANCED WITH MOISTURIZERS


DANGER: FLAMMABLE KEEP OUT OF REACH OF CHILDREN KEEP AWAY FROM FIRE OR FLAME FOR EXTERNAL USE ONLY See other cautions on opposite panel of label

NET CONTENTS: 4 fl. az. (118 ml)

Bahasa Inggris / Think Globally Act Locally



We will learn to present the different kinds of information in our tables orally. We will use a presentation guide to present the tables about the labels of Pinux and Sipalas.



Here are what we will do with each label. **First**, we will listen carefully to the teacher reading each piece of information in the presentation guide. **Second**, we will repeat after the teacher, sentence by sentence. **Then**, in groups we will learn to present all the facts in each table to each other.

We will say the sentences loudly, clearly, and correctly.

	Collecting Information
••••••	•••••

Brand of drug	The brand of the drug is Pinux.
Name of drug	The drug is children's cough syrup.
Description	It is cough mixture of formula 440.
Content/Amount	The package contains seventy-five mililitres of cough syrup.
Use(s)	There is no information about the uses of the drug.
Directions to use & dosage	 These are the directions and dosages to use the drug. 1) Use medicine according to physician's instructions. 2) There is no information about the dosage.
Directions to store	 These are the directions to store the drug. 1) Keep it in moderate temperature. 2) Keep away from children.
	There is no information about the



Collecting Information

Brand of drug	The brand of the drug is Sipalas.
Name of drug	The drug is Acetaminophen Liquid.
Description	It is pain reliever, fever reducer, alcohol free, aspirin free, and sugar free.
Content/ Amount	The package contains four hundred and seventy-three mililitres.
Use(s)	The drug is used to relieve minor aches and pains due to the common cold, flu, headache, sore throat, and toothache. It also temporarily reduces fever.
Directions to use & dosage	 These are the directions and dosages to use the drug. 1) Do not take more than directed (see overdose warning). 2) If needed, repeat dose every four hours or as directed by a doctor. 3) Do not give more than five doses in twenty four hours. 4) Children under two years (under twenty four pounds): ask a doctor. 5) Children two to three years (twenty four to thirty five pounds): one teaspoonful (five mililitres) 6) Children four to five years (thirty six to forty seven pounds): one and a half teaspoonful (seven and a half mililitres)
Directions to store	 These are the directions to store the drug. 1) Keep out of reach of children. 2) Store at room temperature 20-25°C (68-77°F).
Expiration date	There is no information about the expiration date.

Kelas IX SMP/MTs

40

. . .



We will do the same activity to present the information on the labels of Anidan and Sina-Spritz. We will work in groups.

Here are what we will do with each label. **First**, we will use the tables about Anidan and Sina-Spritz. We will also use the presentation guide. **Then**, in groups we will learn to present all the facts in the table to each other.

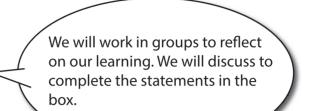
We will say the sentences loudly, clearly, and correctly. If we have any problems, we will go to our teacher for help.

Presentation Guide

Facts	Start by saying
Brand of drug	The brand is
Name of drug	The drug is
Description	The drug is
Content/Amount	The package contains
Use(s)	The drug is used to cure
Directions to use & dosage	These are the directions and dosages to use the drug
Directions to store	These are the directions to store the drug
Expiration date	The drug must not be used from (or) no date is available on the label.



Щ



Now I know that when we buy a medicine, it is very important to read the facts about the medicine on the label very carefully.

• On the label we know different kinds of information, such as _____

I have learnt many new words, that is, _____



Kelas IX SMP/MTs



Now, we will look closely into the labels of food and drink. With a similar table, we will find the different kinds of facts available on the labels of Kraton Tea and Geae.



Here are what we will do. We will work in groups. **First**, we will study and handwrite the example to analyse the label of Kraton Tea on a piece of paper. **Second**, we will discuss and fill in the table with the facts stated on the label Geae. **Then**, every one of us will handwrite the work on a piece of paper.

We will use a dictionary. We will spell the words and use the punctuation marks correctly. When we are writing, we will say the sentences loudly, clearly, and correctly. If we have any problems, we will go to our teacher for help.






Kelas IX SMP/MTs



Kraton Tea

NO.	FACTS	STATEMENTS	
1	Brand of product	Kraton Tea	
2	Name of product	Теа	
3	Content/Amount	Net weight 60 ml	
4	Description	For the perfect cup of tea	
5	Ingredients	Not available	
6	Directions to use	 Use 1 bag per cup. Pour fresh bubbling water over tea bag. Steep for 3 to 5 minutes and remove tea bag. 	
7	Directions to store	Not available.	
8	Expiration date	Best before (no date available)	





Geae Greek Natural Olive Oil

NO.	FACTS	STATEMENTS
1	Brand of product	Geae
2	Name of product	Greek natural olive oil with oregano
3	Content/Amount	
4	Description	
5	Ingredients	
6	Directions to use	
7	Directions to store	
8	Expiration date	



We will work in groups. We will learn to present the information on the labels of Kraton Tea and Geae Greek Natural Olive Oil orally.



Here are what we will do with each label. **First**, we will use the tables about Kraton Tea and Geae Greek Natural Olive Oil. We will also use the presentation guide. **Then**, in group we will learn to present all the facts in the table to each other.

We will say the sentences loudly, clearly, and correctly. If we have any problems, we will go to our teacher for help.

Presentation Guide

Facts	Start by saying	
Brand of product	The brand of the product is	
Name of product	The product is	
Content/Amount	The package contains	
Description	The product is	
Ingredients	The product is made from	
Directions to use & dosage	These are the directions to use the product	
Directions to store	These are the directions to store the product	
Expiration date	The product must not be used from (or) no date is available on the label.	



We will work in groups. We will work with three more labels of food and drink: Stalle's Bakery, Novel Tea, and Farm House Oatmeal Bread.

Here are what we will do with each label. **First**, we will use the same table to analyse each label. Every one of us will handwrite the analysis on a piece of paper. **Then**, we will present all the facts in the table to each other. We will use the presentation guide to do it.

We will say the sentences loudly, clearly, and correctly. If we have any problems, we will go to our teacher for help.



WHEA		AD MEDIUM SL	ICED 800G
		ngredients:	
			Salt, Wheat Protein
		at Flour, Barley F	
	and the second states and the second second	from Vegetable Oil	and the second
Barley Fibre,	Flour Treatm	ent Agent: Ascorb	ic Acid (Vitamin C)
Nutritio	7	Per 100g	Per slice 25g
Energy		947kj 224kcal	237kj 56kcal
Carbohy	drate	38.6g	9.7g
Of which	h sugars	3.1g	0.8g
Fat		2.2g	0.5g
Of whicl	h saturates	0.4g	0.1g
Fibre		5.3g	1.3g
Sodium		0.39g	0.10g
Equivale	ent as salt	0.96g	0.24g
Pi	rice £1.35		
U	se By:		
19	0.10.13	036000	291452

.

.


. .

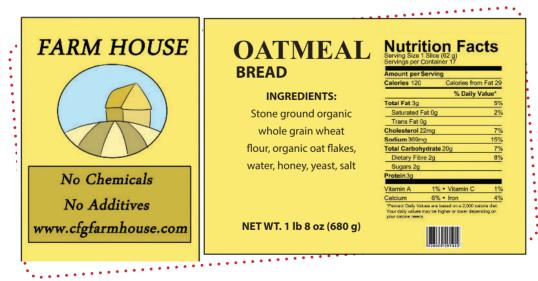
.

.

•







Kelas IX SMP/MTs

.

Communicating

This is a group project. We will analyse and present the facts of the labels on the packaging of real products in English.




Here are what we will do in each group. **First**, we will go out or use the Internet to find one label of drug, one label of drink, and one label of food. **Second**, we will analyse each label. We will present the analysis on a poster. **Third**, we will put the poster of each group on the walls of our classroom. **Finally**, we will present the posters to the people who come to visit our posters.

We will use a dictionary. We will spell the words and use the punctuation marks correctly. We will also say the sentences loudly, clearly, and correctly. If we have any problems, we will go to our teacher for help.



In our journal, every one of us will handwrite our reflection on our learning process. We will use English or Bahasa Indonesia.



My Journal

I have just learnt to

The activities I like most were

The activities I found most difficult were

What I need to do better is/are

Kelas IX SMP/MTs

CHAPTER This is how you do it! We will learn: to read recipes and manuals, in order to know: - how to get the best results, and - how to avoid an accident, damage, or unnecessary waste.



We will work in groups. We will learn to read the recipes to each other.



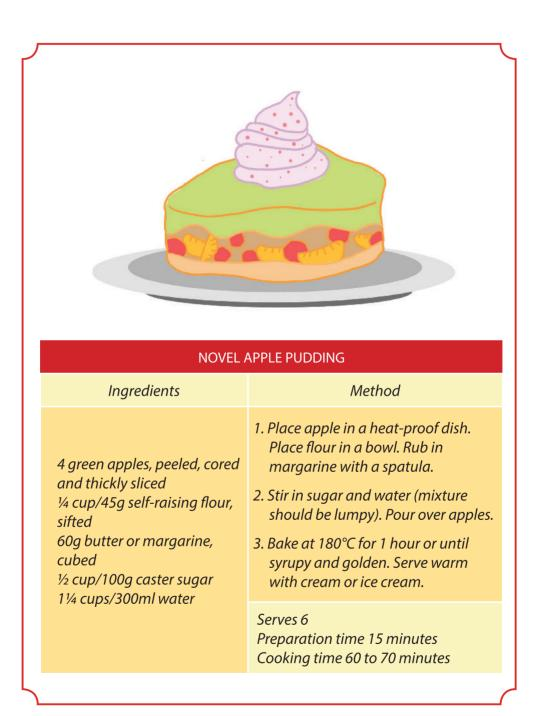
Here are what we will do with each recipe. **First**, we will listen carefully to our teacher reading each of the recipes. **Second**, we will repeat each part after the teacher. **Then**, in groups we will learn to read the recipe to each other.

We will say the sentences loudly, clearly, and correctly.

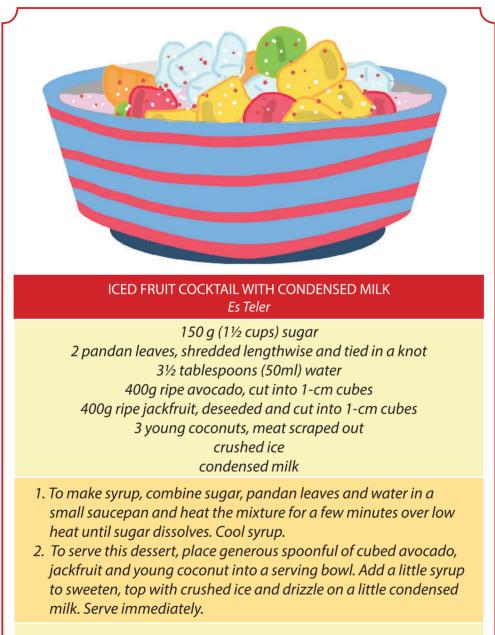


Kelas IX SMP/MTs









Serves 4-6

Kelas IX SMP/MTs



Every one of us will handwrite each of the two recipes on a piece of paper. We will use a more attractive presentation and layout.


Here are what we will do with each recipe. **First**, we will find attractive recipes from books, magazines, or the Internet. We will look closely at the presentation and layout. **Second**, every one of us will handwrite or use a computer to present the recipe in an attractive way. **Third**, we will put the recipe on the wall of our classroom. **Finally**, we will answer the questions from the people who come to visit our recipes.

> 7 F We will use a dictionary. We will spell the words and use the punctuation marks correctly. If we have any problems, we will go to our teacher for help.





We will learn how to state each INGREDIENT in the recipe. We will use a table to analyse the structure of ' each ingredient.



Here are what we will do. We will work in groups. **First**, we will study the examples carefully and copy them in the notebook. **Second**, we will analyse the other ingredients, like the examples. We will discuss and put the right words into the right columns. **Finally**, every one of us will handwrite the analysis in the notebook or type it on a computer.

We will use a dictionary. We will spell the words and use the punctuation marks correctly. When we are writing, we will say the words loudly, clearly, and correctly. If we have any problems, we will go to our teacher for help.

Novel Apple Pudding

Amount/ Number	Kind	<u>THING</u>	Action applied
4	green	apples	peeled, cored, and thickly sliced
¼ cup/45 g	self-raising	<u>flour</u>	sifted





Iced Fruit Cocktail with Condensed Milk

Amount/ Number	Kind	<u>THING</u>	Action applied
150 g (1½ cups)		<u>sugar</u>	
2	pandan	leaves,	shredded lengthwise and tied in a knot

We will say each ingredient orally, like the examples.

Here are what we will do with each ingredient. We will work in groups. **First**, we will listen carefully to the teacher reading the examples. **Second**, we will repeat the examples after the teacher, one by one. **Third**, every one of us will copy the examples in the notebook. **Next**, we will write how to say all the ingredients like the examples. **Finally**, in each group we will learn to present all the ingredients to each other orally.

We will use a dictionary. We will spell the words and use the punctuation marks correctly. We will also say the ingredients loudly, clearly, and correctly.



Novel Apple Pudding

ſ	۷o.	Written	Oral
	1.	4 green apples, peeled, cored and thickly sliced	Four green apples. Peel them, core them, and then slice them thickly.
	2.	¼ cup/45g self-raising flour, sifted	A quarter cup or forty-five grams of self- raising flour. Sift it.

Iced Fruit Cocktail with Condensed Milk

No.	Written	Oral
1.	150 g (1½ cups) sugar	One hundred and fifty grams or one and a half cups of sugar
2.	2 pandan leaves, shreded lengthwise and tied in a knot	Two pandan leaves. Shred them lengthwise. Then, tie them in a knot.


.



As shown in the examples, when you present an ingredient orally, you use 'of' between the unit and the thing. 1. ¹⁄₄ cup ... sugar >> A quarter cup **of** sugar 45g ... self-raising flour >> Forty-five grams of self-raising flour >> One hundred and fifty grams **of** 150 g ... sugar sugar 1 ½ cup ... sugar >> One and a half cups **of** sugar 2. you tell the audience to do an action as required by the action stated after the thing. 4 green apples, **peeled** >> **Peel** them (the apples). ¼ cup self-raising flour, **sifted** >> **Sift** it (the self-raising flour). 2 pandan leaves, **shredded** >> **Shred** them (the pandan leaves).



We will learn how to state each STEP in the recipe orally. We will use a table to analyse the structure of ' each step.



Here are what we will do. We will work in groups. **First**, we will study the examples carefully and copy them in the notebook. **Second**, we will analyse the other ingredients, like the examples. We will discuss and put the right words into the right columns. **Finally**, every one of us will handwrite the analysis in the notebook or type it on a computer.

We will use a dictionary. We will spell the words and use the punctuation marks correctly. While we are writing, we will say the words loudly, clearly, and correctly. If we have any problems, we will go to our teacher for help.

No.	Conjunction	ACTIONS	Ingredients	Place, Time, Manner, etc.
1.		<u>Place</u>	apple	in a heat-proof dish.
		<u>Place</u>	flour	in a bowl
		<u>Rub in</u>	margarine	with a spatula
2.		<u>Stir in</u>	sugar and water	(mixture should be lumpy).

Novel Apple Pudding

••

62

Kelas IX SMP/MTs



Iced Fruit Cocktail with Condensed Milk

No.	Conjunction	ACTIONS	Ingredients	Place, Time, Manner, etc.
1.		<u>Combine</u>	sugar, pandan leaves and water	in a small saucepan
	and	<u>heat</u>	the mixture	for a few minutes over low heat until sugar dissolves
		<u>Cool</u>	syrup	



Collecting Information

We will learn to say each step orally, like the examples.

Here are what we will do with each step.We will work in groups. **First**, we will listen carefully to the teacher reading the examples. **Second**, we will repeat the examples after the teacher, one by one. **Third**, every one of us will copy the examples in the notebook. **Next**, we will write in the notebook how to say all the steps. **Finally**, in each group we will learn to present all the steps to each other orally.

We will use a dictionary. We will spell the words and use the punctuation marks correctly. We will say the sentences loudly, clearly, and correctly. If we have any problems, we will go to our teacher for help.

Method

Here are the actions or the steps to make Novel Apple Pudding.	
Written	Spoken
1. Place apple in a heat-proof dish. Place flour in a bowl. Rub in margarine with a spatula.	First, place the apple in a heat-proof dish. Place the flour in a bowl. Rub in margarine with a spatula.
2. Stir in sugar and water (mixture should be lumpy). Pour over apples.	Then , stir in sugar and water. The mixture should not be lumpy. After that , pour over the apples.
3. Bake at 180°C for 1 hour or until syrupy and golden. Serve warm with cream or ice cream.	Next , bake it at one hundred and eighty degrees Celcius for one hour or until it is syrupy and golden. Finally , serve the pie warm with cream or ice cream.



We will do the same activity with the recipe of Iced Fruit Cocktail with Condensed Milk.



Here are what we will do with each step in the recipe. We will work in group. **First**, every one of us will handwrite in the notebook how to say all the steps. **Then**, in each group we will learn to present all the steps to each other orally.

We will use a dictionary. We will spell the words and use the punctuation marks correctly. We will say the sentences loudly, clearly, and correctly. If we have any problems, we will go to our teacher for help.



Collecting Information

We will design a recipe of spicy coconut salad or 'urap'. It has two parts, the 'Vegetables' and the 'Coconut Dressing'. We have all the ingredients and the steps to cook the vegetables and the coconut dressing, but they are mixed and not in a good order.

Here are what we will do. We will work in groups. **First**, we will put the ingredients in the right lists (Vegetables or Coconut Dressing). **Second**, we will put the steps in the right lists and in the right orders. **Third**, we will use an attractive design to make the recipe. We will use a beautiful picture of the food. The title of the recipe is 'Spicy Coconut Salad'. We will add three pieces of information, (1) Serves 4, (2) Preparation Time 20 mins, (3) Cooking time 20 mins). **Fourth**, we will hand write the recipe or make it with a computer. **Next**, we will put the recipe on the wall of our classroom. **Finally**, we will answer the questions from the people who come to visit our recipe.

> We will use a dictionary. We will spell the words and use the punctuation marks correctly. We will also say the ingredients and the steps loudly, clearly, and correctly. If we have any problems, we will go to our teacher for help.

ER	Collecting Information
*******	•••••••••••••••••••••••••••••••••••••••

Ingredients

VEGETABLES	COCONUT DRESSING
200g (2 cups) bean sprouts	3 kaffir lime leaves, sliced
3 cloves garlic	1 teaspoon salt
200g (2 cups) coarsely grated fresh coconut	150g (1 cup) long beans, cut in 3-cm length
150g (2 cups) <i>kangkung</i> or spinach	4 large red chillies, sliced
2 teaspoons kencur	¹ ⁄ ₂ teaspoon ground coriander
150g (1 cup) young cassava leaf, optional	1 tablespoon finely chopped palm sugar

Method

VEGETABLES	COCONUT DRESSING
 Add the coconut dressing to the vegetables and toss thoroughly. 	 Cook vegetables separately in boiling water. Do not overcook them.
 Leave to cool to room temperature. 	 Drain vegetables and place in a large bowl.
- Process all the ingredients, except the grated coconut.	- Put it in a steamer and cook over boiling water, 30 minutes.
- Serve at room temperature.	- Stir in the coconut.
- Wrap the mixture in banana leaf.	



We will work in groups to reflect on our learning. We will discuss to complete the statements in the box.

Now I know that ...

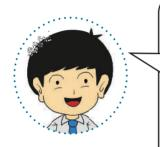
- A recipe consists of three parts:
 - 1) The GOAL (title) of the recipe
 - 2) The INGREDIENTS, stating the materials needed to make the food/drink
 - 3) The METHOD, stating the steps to make the food/drink
- The GOAL of the recipe is ______
- The INGREDIENTS consist of ______
- The METHOD consists of ______
- The structure of an ingredient consists of ____
- The structure of a step consists of ______



68



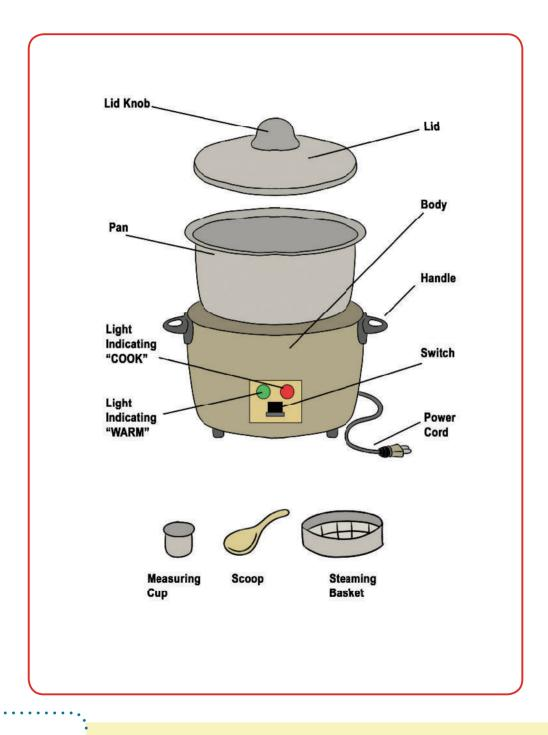
Now, we will look closely into a similar text, a Manual. We will analyse the manual of a rice cooker. We will do it with a different table. In a recipe the materials are called 'Ingredients', in a manual they are called 'Parts'. First, we will read the parts and then present them orally.



Here are what we will do. We will work in groups. We will handwrite the work or type it with a computer. **First**, every one of us will make a table of two columns. The left column is WRITTEN, the right column is SPOKEN. **Second**, we will put all the parts in the left column. **Next**, in the right column we will plan what to say to present the parts orally. **Finally**, every one of us will learn to present the parts orally.

We will use a dictionary. We will spell the words and use the punctuation marks correctly. We will say the words and sentences loudly, clearly, and correctly. If we have any problems, we will go to our teacher for help.





Kelas IX SMP/MTs

70

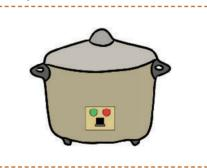


HOW TO COOK RICE

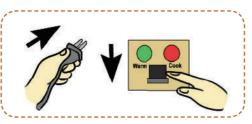
- 1. Measure rice with the measuring cup. Then, rinse the rice thoroughly using other container.
- 2. Put the rinsed rice in the pan and add water to the recommended scale or to your personal taste.
- 3. Soak the rice in water at least for 30 minutes.
- 4. Place the pan into the body. Make sure the pan settles properly.



5. Close the lid firmly.



6. Plug in and press the switch. The light indicating "COOK" will be on. The cooking will start immediately.





7. When the rice is cooked, the switch will move up to the keep warm, and the light indicating "WARM" will be on. After the switch moves up, leave the lid closed for at least 15 minutes to steam the rice fully. Scoop and mix the rice well.
8. Unplug.



Parts

Written	Spoken
Parts of rice cooker-body-pan-2 handles-lid-switch-power cord-light indicating COOK-light indicating WARM-measuring cup-scoop-steaming basket	Here are the parts of the rice cooker. A body, a lid, two handles,



Now, we will read the method and then present the steps orally.

Here are what we will do. We will work in groups. We will handwrite the work or type it on a computer. **First**, every one of us will make a table of two columns. The left column is WRITTEN, the right column is SPOKEN. **Second**, we will put all the steps in the left column. **Next**, in the right column we will plan what to say to present the steps orally. **Finally**, every one of us will learn to present the steps orally.

We will use a dictionary. We will spell the words and use the punctuation marks correctly. We will say the words and sentences loudly, clearly, and correctly. If we have any problems, we will go to our teacher for help.

Method

Here are the steps to cook rice.

	Written	Spoken
1.	Measure rice with the measuring cup. Then, rinse the rice thoroughly using other container.	First, measure rice with the measuring cup. Then, rinse the rice thoroughly using other container.
2.	Put the rinsed rice in the pan and add water to the recommended scale or to your personal taste.	Put the rinsed rice in the pan and then add water to the recommended scale or to your personal taste.



3.	Soak the rice in water at least for 30 minutes.	
4.	Place the pan into the body. Make sure the pan settles properly.	
5.	Close the lid firmly.	
6.	Plug in and press the switch. The light indicating "COOK" will be on. The cooking will start immediately.	
7.	When the rice is cooked, the switch will move up to the keep warm, and the light indicating "WARM" will be on. After the switch moves up, leave the lid closed for at least 15 minutes to steam the rice fully. Scoop and mix the rice well.	
8.	Unplug.	

•



We will design a manual 'to use a rice cooker to steam food'. We have all the steps to steam food, but they are not in a good order. We will handwrite the manual or type it on a computer.



Here are what we will do. We will work in groups. **First**,we will put the steps in the right order. **Second**, we will find all the parts from the steps. **Third**, we will use an attractive design to make the manual. We will use an attractive picture of the rice cooker. The title of the manual is 'How to Steam Food'. **Fourth**, we will put our manual on the wall of our classroom. **Finally**, we will answer the questions from the people who come to visit our manual.

We will use a dictionary. We will spell the words and use the punctuation marks correctly. We will also say the parts and the steps loudly, clearly, and correctly. If we have any problems, we will go to our teacher for help.



Here are the actions to steam food, but they are not in a good order yet. Put them into the table in the right order.

Method

- Time the steaming manually. The unit will automatically switch to "WARM" when water in the pan has evaporated completely.
- Add water into the pan and place the steaming basket on the pan. Slightly turn or adjust the steaming basket.
- Unplug.
- Close the lid firmly.
- Plug in and press the switch. The light indicating "COOK" will be on. The steaming will start immediately.
- Place the pan into the body and add foods (place in dish if required).

For the 'Parts', put all parts of the rice cooker mentioned in the actions.

Use a dictionary. Make sure you know the meaning of every word and how to spell them.

While you are writing your manual, say the words loudly, clearly, and correctly.

If you have any problems, come to your teacher.



In our journal, every one of us will handwrite our reflection on our learning process. We will use English or Bahasa Indonesia.



My Journal

I have just learnt to

The activities I like most were

The activities I found most difficult were

What I need to do better is/are

78

Kelas IX SMP/MTs

CHAPTER

Everybody is always in the middle of something

We will learn:

to communicate activities in progress at the time of speaking, at one point of time in the past, and at one point of time in the future, in order

- to share the information with others, and
- to give an explanation.



We will work with eight conversations about activities that are in progress at the moment of speaking. We have learned the form before. Here we will play the roles of the speakers in the pictures, to refresh our memory about it.




Here are what we will do. We will work in groups.
First, we will read each conversation carefully.
Second, we will learn to say the words and the sentences correctly and meaningfully. Finally, we will play the roles of the speakers in the conversation.

We will use a dictionary. We will say the sentences loudly, clearly, and correctly. If we have any problems, we will go to our teacher for help.







Kelas IX SMP/MTs

82



5

Lina, Beni's calling.

I can't come to the phone now, Mom. I'**m mixing** the flour and the eggs for the pastry. My hand is full of dough. Please tell him I'll call him back soon.

Yes. I'm doing the task to





Kelas IX SMP/MTs



We will be drilled by our teacher to say the verbs in four different forms. We will start with the verbs we have used in **the conversation**.

Here are what we will do. **First**, we will do a written task in our group. We will copy the table with the verbs in the four forms to our notebooks. We will handwrite the work. While writing, we will say the words. **Second**, we will be drilled by our teacher to say the verbs in the four forms, orally. We must not see the table. Our teacher will say the "to..." form, and we will say the other three forms. We will do it very fast.

We will use a dictionary. We will spell the words and use the punctuation marks correctly. We will also say each word loudly, clearly, and correctly. If we have any problems, we will go to our teacher for help.



Observing & Asking Questions

. . .

.....

No.	to-	Present	Past	For an Action in Progress
1.	to be	am, is, are	was, were	being
2.	to think	think	thought	thinking
3.	to hear	hear	heard	hearing
4.	to have			
5.	to turn			
6.	to go			
7.	to stay			
8.	to try			
9.	to study			
10.	to ask			
11.	to make			
12.	to do			
13.	to come			
14.	to help			
15.	to fix			
16.	to call			
17.	to mix			
18.	to tell			
19.	to look			
20.	to describe			
21.	to write			
22.	to read			
23.	to mop			
24.	to finish			
25.	to trip			
26.	to fall			
27.	to join			

86

Kelas IX SMP/MTs



We will do the same activity. We will be drilled again to say the verbs in four different forms. **We will use all the verbs we have in the rest of this chapter.**



Here are what we will do. **First**, we will put this class into four groups. Each group will find all the verbs from each chapter, and put the verbs in the "to …" form in the first column of the table, like the example above. **Second**, each group will share their verbs to the other three groups. So, all the groups will have all the verbs from the four chapters in four different tables. **Third**, every one of us will hand-write all the four forms of the verbs in the tables in our notebooks. **Then**, each group will do the oral drill, with all the verbs. The members will take turns leading the activity. The leader will say the "to…" form, and the others will say the other three forms. We will do it very fast.

We will use a dictionary. We will spell the words and use the punctuation marks correctly. We will also say each word loudly, clearly, and correctly. If we have any problems, we will go to our teacher for help.



We will play the roles of the speakers in the conversation below. On MONDAY, Siti, Udin, Beni, Edo, Lina, and Dayu talk about their activities the day before, on SUNDAY.

Here are what we will do. **First**, we will carefully listen and repeat the conversation after the teacher, sentence by sentence. **Second**, in our group we will play the roles of the speakers in the conversation. **Finally**, we will discuss the form and function of the bolded verbs with our teacher.

We will say the sentences loudly, clearly, and correctly.



Dayu: "Hi Udin. I went to your house around ten yesterday to return your magazine, but the door was closed. I knocked on the door many times but nobody came out."

Udin: "Nobody was at home yesterday. I **was going** to the football practice. My mom and dad **were attending** a wedding party, and my brother **was going** out with his friends."

Lina:	"Did you all go to practise football?"
Beni:	"Only Udin and I went to practise football. Edo could not come because he had much homework to do."
Udin:	"Yes, when we got there to pick him up, he was doing his Math homework."

Beni:	"What time did you finish your homework, Edo?"
Edo:	"I don't remember what time I finished my homework. Maybe at
	five. I remember that when my dad got home around 4 pm, I was
	still working on my homework."

Edo:	"By the way, did you get to the practice on time or late?"
Udin:	"We were a bit late. When Beni and I got to the field, the others were just sitting and chatting . They said they were waiting for us."
Beni:	"In fact, they were not just waiting for us. They were also waiting for our coach, Mr. Ali. He was going to the sports shop to buy a new whistle."



Observing & Asking Questions

We will do another activity with the conversation. Here we have four situations to be completed by facts that were happening at the same time with the activity stated in the first sentences. We will do the activity like the example.

> Here are what we will do. We will work in groups. **First**, we will study the example carefully. **Second**, we will discuss and decide the facts from the conversation to be stated to complete the other three situations. **Third**, every one of us will handwrite the complete situations on a piece of paper. **Finally**, in our group we will learn to read the four situations to each other.

We will use a dictionary. We will say the sentences loudly, clearly, and correctly. If we have any problems, we will go to our teacher for help.

- Dayu went to Udin's house last Sunday, but she did not meet anybody there. Udin was going to the football practice. His mom and dad were attending a wedding party, and his brother was going out with his friends.
- 2. Last Sunday, when Beni got to Edo's house, Edo was in the middle of something.
- 3. Last Sunday, Edo's father got home at around four. At that time, ____
- Beni and Udin were actually not late to the football practice last Sunday. When they got to the field, ______
 They were not playing yet. And, the coach, Mr. Ali, ______

Kelas IX SMP/MTs

Collecting Information

5

We will do another activity related to the conversations in the pictures we have learned before. Here we have situations to be completed by facts that were happening at the same time with the activity stated in the first sentences. We will do the activity like the example.

We will use the same steps with the activity we have just done.

We will use a dictionary. We will spell the words and use the punctuation marks correctly. We will also say the sentences loudly, clearly, and correctly. If we have any problems, we will go to our teacher for help.

Here is the situation that we have to complete.

Siti: "Lina, I called you when _

_____ yesterday, but you did not hear me."

Lina: "Really? I'm sorry I did not hear you.

Here is what we handwrite on our paper.

- Siti: "Lina, I called you when <u>you were walking out of the bank</u> yesterday, but you did not hear me."
- Lina: "Really? I'm sorry I did not hear you. <u>I was listening to music</u> with earphones."



Lina: "Udin, why didn't Edo go out of the classroom during the break?"

Udin: "He didn't go out _____."

Siti: "Beni, did you go to Dayu's mother to learn to make stuffed tofu?"

"

,,

Beni: "No, she was in *Posyandu* the whole day yesterday._____

Edo: "I'm sorry I didn't come to the study-group meeting.

Dayu: "It's fine, Edo. So far, you have only missed one meeting."

Dayu:	"Lina is visiting her relative in Yogyakarta. She left early in the morning yesterday."
Beni:	"I don't think so. At eight she was still at home."
Dayu:	"How did you know she was still at home at eight yesterday?"
Beni:	"I called her at eight and her mom told me Lina could not take
	the phone because
	Her hands were full of eggs and flour."



Siti: "Beni did the homework to write a descriptive text only this morning during the break. You know what? His text is about me!"

Dayu: "How did you know?"

Siti: "I met him in the library. He told me that _____

_____. And, he chose me. _____

Lina: "Siti, I saw you walking to school by yourself this morning. Don't you usually go to school with Dayu?"

Siti: "Yes, I do. But this morning I left Dayu behind because ______ when I got to her house.

I didn't want to be late to class."

Beni: "I went to the canteen during the break but I didn't see you there."

Udin: "I was in the library with Siti, Edo, and Lina.



Collecting Information

We will do another activity with the conversation. Here we have four situations to be completed by facts that were happening at the same time with the activity stated in the first sentences. We will do the activity like the example.



Here are what we will do. We will work in groups. **First**, we will study the example carefully. **Second**, we will discuss and decide the facts from the conversation to be stated to complete the other three situations. **Third**, every one of us will handwrite the complete situations on a piece of paper. **Finally**, in our group we will learn to read the four situations to each other.

We will use a dictionary. We will say the sentences loudly, clearly, and correctly. If we have any problems, we will go to our teacher for help.



the Papua community gathering in the community hall last night.



Collecting Information

Siti, where (you, be) before you (go) to school this morning? I (call) you around six to remind you to bring my dictionary to school. But, nobody (pick) up the phone.

> I'm sorry I (not, hear) your call. I (water) the front yard. Here's your dictionary. I (not, forget) to bring it.

Lina, I (come) to your house last night to return your calculator, but your gate (be) locked.


96

Sorry. We (eat) out to celebrate my sister's birthday.

Kelas IX SMP/MTs

KANTIN







You keep yawning. (not, you) have enough sleep last night?

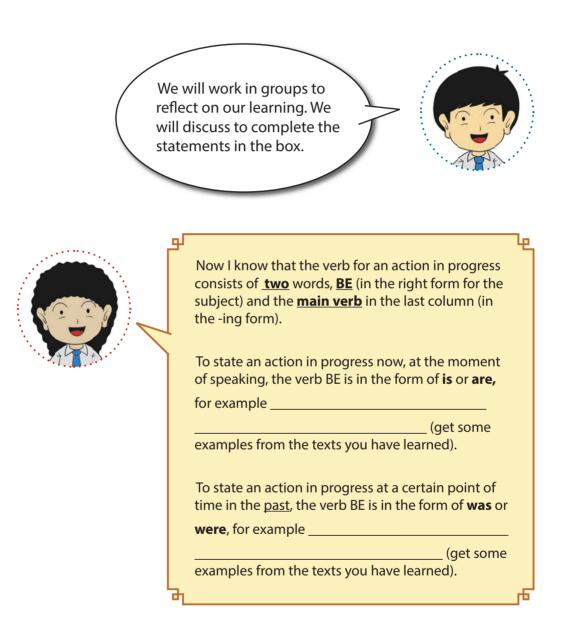


No. I (not, sleep) well last night. I (not, sleep) in my bed with my little sister, but in the long chair in the living room. My grandmother (fall) asleep in my bedroom, when she (read) a story to my sister. So did my sister.

Edo, wash the pan for me, please. I need it to make fried noodle.

> Dayu, sorry, I can't. I (just, get) a small accident. I (cut) my finger when I (peel) the manggoes for our lunch.








We have learned to state actions in progress now, at the moment of speaking and at a certain point of time in the past. Now we will learn to state actions in progress at a certain point of time in the future.

> Here are what we will do. **First**, we will listen and repeat each student's statement after the teacher, sentence by sentence. **Second**, in our group we will play the roles of the speakers in the conversation. **Finally**, we will discuss the form and function of the verbs in bold with our teacher.

We will say the sentences loudly, clearly, and correctly.



Since I got to Manado three days ago, I have never seen the sun. It **was raining** hard when I got here. Now it **is** still **raining** hard. Maybe when I leave the town tomorrow afternoon it **will be raining** again.





Udin is very busy with his homework. When I told him to go to the shop, he said he **was finishing** his homework. Now he **is** still **doing** his homework. **Will** he still be **working** on his homework when everybody is ready to go to bed?


I have to see the principal to show her our Scout program but I don't know when I will have a chance to meet her. I went to her office during the morning break yesterday, but she was not there. She **was having** a meeting. Now, she **is having** a meeting again. I'm afraid she **will be having** a meeting again during the morning break tomorrow.





There may be something wrong with the baby. He has been crying the whole night. When I went to bed at 10 pm, he **was crying**. It's early morning now, and he **is** still **crying**. I hope he **will not be crying** again when I get home this afternoon.


I'm wondering if the tailor ever has a chance to sleep. When I passed by his shop last night, he **was sewing**. Now, this early morning, he **is** still **sewing**. I think when I pass his shop on my way home from school this afternoon, he **will** still **be sewing**.





It's four o'clock now, and look, the *gorengan* street vendor **is passing** in front of my house. At exactly the same time yesterday, he **was** also **passing** in front of my house. I'm sure tomorrow afternoon at four, he **will** also **be passing** in front of my house. He is very consistent!

The road workers have been working night and day to make the roads ready for the holiday season. It's midnight, and they **are** still **working**. Yesterday, when I went home from work, they **were working**. I'm sure, tomorrow morning when I go to work, they **will** still **be working**.





We will work on eight conversations. All the verbs stating past events or states are put between brackets. In each conversation, at least one was in progress at a certain point of time in the past. We will put the verbs between brackets into the correct forms. We will handwrite our work in our notebooks, like the example.

Here are what we will do. We will work in groups. **First**, we will study the example carefully. **Second**, to work on each conversation, we will first read the sentences carefully to understand the situation. Then, we will put each verb in the correct form. **Finally**, every one of us will handwrite the conversations in our notebook.

We will use a dictionary. We will spell the words and use the punctuation marks correctly. While we are writing, we will also say the sentences loudly, clearly, and correctly. If we have any problems, we will go to our teacher for help.

1. Rika: "Can you come and help me to lift the table." Feni: "I'm sorry, I can't. I (fry) bananas."

Rika: "Can you come and help me to lift the table." Feni: "I'm sorry, I can't. I'm frying bananas."

- 2. Look, the children are very happy outside. They (play) football in the rain.
- 3. I know that the sun usually shines brightly in Ambon. But when I (go) there for a short tour last December, the sun (not, shine) at all. It (be) cloudy every day. It (rain) again and again.



- 4. After almost three weeks with a lot of school work, I'm glad that the school (hold) sports and arts competion this week. I (take) part in the solo singer competition. Last year I (not, take) part in the competition because I (have) a very bad sore throat.
- 5. My uncle is a very good badminton player. Now he (practise) hard for the Mayor's Cup next week. Two days ago when I (go) to his house to ask him to cut my hair, he (be) not at home. My aunt (say) he (practise) badminton in the sports hall. I understand I should not disturb him now because he (prepare) for the match. Next week I will have no time to play around because I (watch) all his matches.
- 6. Fajar: More than 10 people from our class are going to go jogging up the Cimacan hill next Sunday. Are you coming?
 Harni: I'm sorry, I can't go with you. A niece of mine (celebrate) her 15th birthday. I (attend) her party.
- 7. The thief broke in when everyone (sleep) very soundly. Unfortunately, he (trip) over something and (bump) his head on the big cupboard, so my mom and dad (wake) up. With my mom's help, my father could catch him while he (try) to get up. When I (wake) up because of the noise, I was surprised. My father (tie) the thief to the chair, and my mother (call) the police. I'm very proud of my brave parents.
- 8. One of the happiest moments in my life is having a family gathering in my grandma's house once a year during the school holidays. Everybody keeps talking and laughing. My aunts and uncles (still, talk) happily when I (wake) up at one last night. At this moment, while they (prepare) the lunch, they (talk) noisily in the big kitchen. And, I'm sure they (talk) until they go to bed late tonight.





In our journal, every one of us will handwrite our reflection on our learning process. We will use English or Bahasa Indonesia.

My Journal

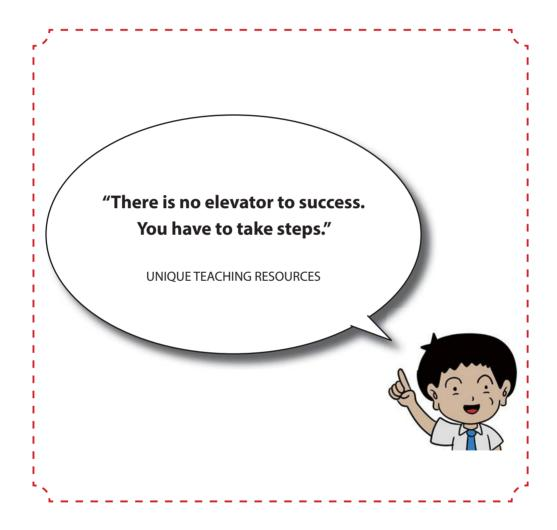
I have just learned to

The activities I like most were

The activities I found most difficult were

What I need to do better is/are

Bahasa Inggris / Think Globally Act Locally



Kelas IX SMP/MTs

CHAPTER

We have been to an orphan home. We went there last Sunday.


We will learn:

to communicate past happening which is related to the present moment, in order:

- to share the information with others,
- to report the past happening to others, and
- to give an explanation.



We will learn to communicate events or states in the past related to the present moment. We will play the roles of the speakers in a conversation.



Here are what we will do. **First**, we will listen and repeat the conversation after the teacher, sentence by sentence. **Second**, in groups we will learn to say the words and the sentences correctly and meaningfully. **Then**, we will play the roles of the speakers in the conversation. **Finally**, we will discuss the form and function of the bolded verbs with our teacher.

We will use a dictionary. We will say the sentences loudly, clearly, and correctly. If we have any problems, we will go to our teacher for help.

108





Hi, Edo. Yes, it was really fun. We all had a good time with the orphans there. They were very happy too. You know what? I **have visited** the orphanage five times so far.





Wow! No wonder you and the kids seemed to know each other very well.

Not really. Although I <u>have been</u> there five times, I <u>haven't met</u> each one of them quite closely. I <u>have</u> <u>met</u> Riri three times, but I <u>haven't had</u> a chance to talk to her personally. She <u>has been</u> very busy lately.



I <u>have</u> never <u>been</u> to an orphanage even once.

Why don't we plan a visit to the orphanage again during the Creativity Week next month? Our class **has** never **had** a program for children in an orphan home.







I agree one hundred percent with Edo. We can make a useful activity with them. We chip in to buy snacks and drinks to eat together with the kids.

That will be great. I can't wait. My sister **has** just **been** to an orphanage, too. Last week her class went to the orphan home on Jalan Pattimura to bring them some new books for the library. My sister **has come** there twice to teach the young children to read and write.



What a brilliant idea! I have an idea now. Why don't we teach them an English song? We can teach them to sing the song first and then ask them to sing together with us. Edo will play the guitar for us. Or we can also read them a short story in English.

Good ideas. But, it's time to class now. Let's talk about it more seriously soon because we need to meet the head of the orphanage for permission at least one month before the visit.





Observing & Asking Questions

We will play the roles of the speakers in the conversation below. Siti, Dayu, and Udin are talking about an orphan. Her name is Riri.

Here are what we will do. **First**, we will listen and repeat the conversation after the teacher, sentence by sentence. **Second**, in groups we will play the roles of the speakers in the conversation. **Finally**, we will discuss the form and function of the bolded verbs with our teacher.

We will say the sentences loudly, clearly, and correctly.

Siti:	"I think Riri is the most interesting orphan I have ever known . Unfortunately, I didn't have a chance to talk to her personally. Can you tell me how she has come to the orphan home?"
Dayu:	"Well, I don't know much about her either, because I have met her only three times. What I know is that she was the only child. Her father died when she was a baby, and her mother eight years ago. She's been an orphan for eight years, but she's lived in the orphanage for only six years now."
Udin:	"Why doesn't she live with her grandparents?"
Dayu:	"They both have passed away. Her grandfather died even before she was born, and her grandmother died six years ago."
Siti:	"Why doesn't she live with a relative?"
Dayu:	"She has an uncle from her mother's side, but his house is small. He's a scavenger, and he has five children. He has put Riri there so that she can get better care and she can go to a good school."



Lina:	"Why doesn't she live with him instead?"
Siti:	"Does he often visit her?"
Dayu:	"Yes, her uncle and his family have visited her a lot of times. They routinely visit her once a month."
Udin:	"It must be sad to be an orphan and live in an orphan home."
Dayu:	"Riri is not a gloomy kid. She is a cheerful and friendly girl. She has even shown her great care for needy children like her."
Siti:	"What do you mean?"
Dayu:	"She has participated very actively in the group's activities. They have made handicrafts and sold them. They have used the profit to help street children and poor families. The program has run for almost two years now."
Udin:	"Wow! That's amazing. I 've never thought of that before. I thought that the kids in orphan homes were sad kids who needed our help. But they help other people instead."
Siti:	"What have they done for street children?"
Dayu:	"They have done one thing for street children and one thing for poor families. To celebrate the 15th birthday of the orphanage, they gave thirty street children twenty thousand rupiahs each. Early this month they went to some poor families in the neighbourhood and gave each family a gift containing sugar, cooking oil, and rice."

.



We will read an incomplete paragraph about Riri, as we have known from the conversation. We will fill in the blank spaces with suitable information from the conversation.



Here are what we will do. We will work in groups. **First**, we will read the whole paragraph carefully. **Second**, we will find the missing information from the conversation. **Third**, we will fill in the blank spaces with suitable information. **Finally**, each one of us will handwrite the paragraph in our notebooks.

We will spell the words and use the punctuation marks correctly. While we are writing, we will also say the sentences loudly, clearly, and correctly.

For eight years, Riri has been an orpha	n. She has lived in the orphanage	
or orphan home for six years. She	there	
because she has no relative to take car	e of her. Her grandparents	
Her only	relative is an uncle from her	
mother's side. He is a scavenger, and h	is house is very small. He	
has five children. He	because he wants	
her to get better care and to go to a go	od school. We know that her	
uncle and his family love her because _	·	
Riri is very caring. She is an active member of the charity group of the		
orphanage founded two years ago. She	2	
in the group's activities. She and the ot	her members of the group	
and	The	
charity group	for street children. On the	
orphanage's 15th birthday, they gave e	ach child twenty thousand rupiahs.	
They also	. Early this month they gave each	
family a gift containing sugar, cooking c	il, and rice.	



We will be drilled by our teacher to say the verbs in four different forms. We will use all the verbs in this chapter.

Here are what we will do. **First**, we will do a written task in our group. We will copy the table with the verbs in the four forms to our notebooks. We will handwrite the work. While writing, we will say the words. **Second**, we will be drilled by our teacher to say the verbs in the four forms, orally. We must not see the table. Our teacher will say the "to..." form, and we will say the other three forms. We will do it very fast.

> We will use a dictionary. We will spell the words and use the punctuation marks correctly. We will also say each word loudly, clearly, and correctly. If we have any problems, we will go to our teacher for help.

114




No.	to-	Present	Past	After HAVE
1	to visit	visit	visited	[have] visited
2	to be	is/am/are	was/were	[have] been
3	to meet	meet	met	[have] met
4	to have	have	had	[have] had
5	to come	come	came	[have] come
б	to live	live	lived	[have] lived
7	to put	put	put	[have] put
8	to show	show	showed	[have] shown
9	to participate	participate	participated	[have] participated
10	to make	make	made	[have] made
11	to sell	sell	sold	[have] sold
12	to use	use	used	[have] used
13	to run	run	ran	[have] run
14	to think	think	thought	[have] thought
15	to do	do	did	[have] done



Observing & Asking Questions

We will learn to ask and answer questions about events or states in the past related to the present moment. We will complete the conversations between Dayu and Riri.



Here are what we will do. We will work in groups. **First**, we will study the example carefully. **Second**, we will read each conversation carefully. **Third**, we will discuss and decide the questions or the answers to fill in the blank spaces. **Then**, every one of us will handwrite the complete statements in our notebooks. We will first copy the examples. **Finally**, we will discuss the answers with our teacher.

We will use a dictionary. We will spell the words and use the punctuation marks correctly. While we are writing, we will say the sentences loudly, clearly, and correctly. If we have any problems, we will go to our teacher for help.

Conversation 1

Dayu: "Riri, ____

Riri: "For eight years now. My father died when I was a baby, and my mother died eight years ago."

Conversation 1

Dayu: "Riri, how long have you been an orphan?"

Riri: "For eight years now. My father died when I was a baby, and my mother died eight years ago."

116

Kelas IX SMP/MTs



Conve	rsation 2
Dayu:	"Why don't you live with your grandparents?"
Riri:	" My grandfather died
	even before I was born, and my grandmother died six years ago."
Conve	rsation 2
Dayu:	"Why don't you live with your grandparents?"
Riri:	"Because they have passed away. My grandfather died even before I was born, and my grandmother died six years ago."
Conve	rsation 3
Dayu:	"?"
Riri:	"For about six years. I came here in 2012."
Conve	rsation 4
Dayu:	"How have you come to this orphanage?"
Riri:	""."
Conve	rsation 5
Dayu:	"?"
Riri:	"Never. He has five children and his house is very small."
Conve	rsation 6
Dayu:	"Have your uncle and his family visited you this year?"
Riri:	" They visit me
	routinely once a month."

Bahasa Inggris / Think Globally Act Locally



Davies	И	7″
Dayu	<i>и</i>	_{
Riri:	"Since it was founded two years ago."	
Conve	rsation 8	
Dayu:	"What have you done to get the money for the needy?"	
Riri:	<i>"</i>	."
Dayu: Riri:	"" "We have given thirty street children twenty thousand ru each."	_?" piahs
Conve	rsation 10	
Conve Dayu:	rsation 10 "What have you done for some poor families in the	
_		

.

.

.

Reflecting

We will work in groups to reflect on our learning. We will discuss to complete the statements in the box.

Now I know that the verb for an action that we have done or we have not done consists of **two** words, **HAVE** (in the right form for the subject) and the **main verb** in the last column (in past participle).



For example _____

_____ (get some statements from the texts you have learned).

In questions, the word order is reversed. For example, _____

_____ (get some questions from the texts you have learned).



Collecting Information

We will look closely into every statement in the conversation that represents an event or state happening in the past. We will focus on the verb and decide if the event or state is related to a particular moment in the past or to the present moment.



Here are what we will do. We will identify if an event or state is related to a particular moment in the past or to the present moment. We will work with the sentences in the left column of the table. We will work in groups. **First**, we will do the activity one sentence at a time. We will look closely into the form of the underlined verb of every sentence. **Second**, we will discuss and decide if the event or state is related to a particular moment in the past, or if it is related to the present moment. We will do it like the examples. We will study the examples carefully. **Finally**, we will discuss the answers with our teacher.

We will use a dictionary. We will spell the words and use the punctuation marks correctly. We will also say each word loudly, clearly, and correctly. If we have any problems, we will go to our teacher for help.



No.	Statements from the First Conversation	The Moment Related to the Event
1.	Dayu, I really <u>enjoyed</u> our visit to the orphan home last week.	Last week (in Dayu's birthday)
2.	It <u>was</u> a really good idea to celebrate your birthday there.	
3.	It <u>was</u> really fun.	
4.	We all <u>had</u> a good time with the orphans there.	
5.	They <u>were</u> very happy too.	
6.	I <u>have visited</u> the orphanage five times so far.	Now
7.	No wonder you and the kids <u>seemed</u> to know each other very well.	
8.	Although I <u>have been</u> there five times,	
9.	l <u>haven't met</u> each one of them quite closely.	
10.	I <u>have met</u> Riri three times	
11.	but I <u>haven't had</u> a chance to talk to her personally.	Now
12.	She <u>has been</u> very busy lately.	
13.	l <u>have</u> never <u>been</u> to an orphanage even once.	
14.	l <u>couldn't</u> come to your birthday	



15.	so I <u>missed</u> the chance to go to the orphan home.	Last week (in Dayu's birthday)
16.	Our class <u>has</u> never <u>had</u> a program for children in an orphan home.	
17.	My sister <u>has</u> just <u>been</u> to an orphanage, too.	
18.	Last week her class <u>went</u> to the orphan home on Jalan Pattimura to bring them some new books for the library.	Last week
19.	My sister <u>has come</u> there twice to teach the young children to read and write.	

. . .



We will work on six conversations. All the verbs stating past events or states are put between brackets. Some are related to a point of time in the past, and some are related to the present moment. We will put the verbs between brackets into the correct forms. We will handwrite our work in our notebooks, like the example.

Here are what we will do. We will work in groups. **First**, we will study the example carefully. **Second**, to work on each conversation, we will first read the sentences carefully to understand the situation. **Then**, we will put each verb in the correct form. **Finally**, every one of us will handwrite the conversations in our notebook.

We will use a dictionary. We will spell the words and use the punctuation marks correctly. While we are writing, we will also say the sentences loudly, clearly, and correctly. If we have any problems, we will go to our teacher for help.

Conversation 1

- Siti: "Hi, Lina. I heard that you (visit) Cinta Kasih orphan home yesterday."
- Lina: "Yes, I did. Finally. I'm very happy now that I (meet) them. They are happy kids. I want to know them better. I think I can learn a lot from them."
- Siti: "Good on you. Let's visit them again soon."



Conversation 1

- Siti: "Hi, Lina. I heard that you visited Cinta Kasih orphan home yesterday."
- Lina: "Yes, I did. Finally. I'm very happy now that I have met them. They are happy kids. I want to know them better. I think I can learn a lot from them."
- Siti: "Good on you. Let's visit them again soon."

Conversation 2

- Udin: "Beni, let's take our friends to the orphan home at Ujung Genteng this holiday."
- Beni: "That sounds a good idea. I (never, be) there before. Have you?"
- Udin: "Yes, I have. I (go) there last year, but I would love to go again with you, guys. The beach there is so beautiful and quiet. I'm sure you'll love it."

Conversation 3

- Edo: "Dayu, (you, contact) Riri? Yesterday you (promise) to call her to tell her where she could buy material for handicrafts."
- Dayu: "No, I haven't. I completely (forget). Thanks for reminding me about that, Edo. I'll call her right away."
- Edo: "That's better. So that you will not forget again."



Conversation 4

Lina:	"Nani told me that she didn't have any relatives at all. I feel sorry
	for her."

Dayu: "It's true. She doesn't have any relatives, but her father has one close friend, uncle Malik. He and his family often visit Nani. This year they (visit) her 5 times."

Lina: "Good to hear that. I (think) she was completely alone."

Conversation 5

- Edo: "I didn't know that kids at orphanage are cheerful and friendly kids. It turns out that they are happy and smart."
- Beni: "Not only that. They (help) other kids, too. I think we should do something like that, too. So far we (be) busy thinking only about ourselves."
- Edo: "Yes, you're right. Let's think about something that we can do to help the orphans and other needy children."

Conversation 6

- Udin: "Siti, let's visit our friends at the orphanage again. Before we left, I (tell) them we would visit them again soon. I want to keep my promise."
- Siti: "Let's go this weekend. I (never, hear) from them since Dayu's birthday last month. I'm sure Dayu, Lina, Beni, and Edo would like to go with us."
- Udin: "I think so. Let's find them and ask them to go with us."



We will read the lyric of a song. If we want, we can download the song from YouTube (https://www.youtube. com/watch?v=BrnQORhbCWE). It is the voice of an orphan. It sends a message that orphans should not worry about their lives because people care. They can even help other people. Riri is a good example.



Here are what we will do with the song. **First**, we will copy the song in our notebooks. **Second**, we will listen carefully to our teacher reading the lyric, meaningfully. **Third**, we will repeat the lyric after the teacher, line by line. **Finally**, in groups we will learn to read the lyric to each other meaningfully, too.

We will say the words loudly, clearly, and correctly.

126 Kelas IX SMP/MTs





You're never alone in the world You're never alone in the world You believe in each and everyone of us

"Orphan" (Toto)

You're never alone in the world

I was born in the lost and found Often raised in the underground Then one day I opened up my eyes Looked around and I realized

No mother No father No sister And no brother So I cry out To the heavens Could this be all there really is then someone said

You're never alone in the world You're never alone in the world baby You believe in each and everyone of us You're never alone in the world baby Someone said we were family Can that be with all this poverty Time to reach out and make a start Hold each other's hands and lift each other's hearts

If you're thirsty drink the water from my hand If you're hungry take my bread I'll understand If you're lonely you can always share my bed Could this be all there really is then someone said

You're never alone in the world You're never alone in the world baby No you're never alone You believe in each and everyone of us No You're never alone in the world baby



We will read the lyric very carefully to understand the message. We will use some sentences that will guide us to do it. The sentences contain important messages in the song.

Here are what we will do. We will work in groups. **First**, we will read the guiding sentences carefully. **Second**, we will discuss to find the parts of the lyric that contain the given messages. **Then**, every one of us will handwrite the message and the sentences in our notebooks. We will first copy the examples. **Finally**, we will discuss the answers with our teacher.

> We will use a dictionary. We will spell the words and use the punctuation marks correctly. We will also say each word loudly, clearly, and correctly. If we have any problems, we will go to our teacher for help.

128



The writer's early life was very rough.

 The writer's early life was very rough.
 I was born in the lost and found
 Often raised in the underground.

 One day, the writer realized that he was an orphan.

 One day, the writer realized that he was an orphan.
 Although orphans do not have parents and a family, many people care for them and will help them.
 Being an orphan and poor does not mean that there is nothing you cannnot care for yourself and for others.

 Being an orphan, you can do many things to help other people.





In our journal, every one of us will handwrite our reflection on our learning process. We will use English or Bahasa Indonesia.

My Journal

I have just learnt to

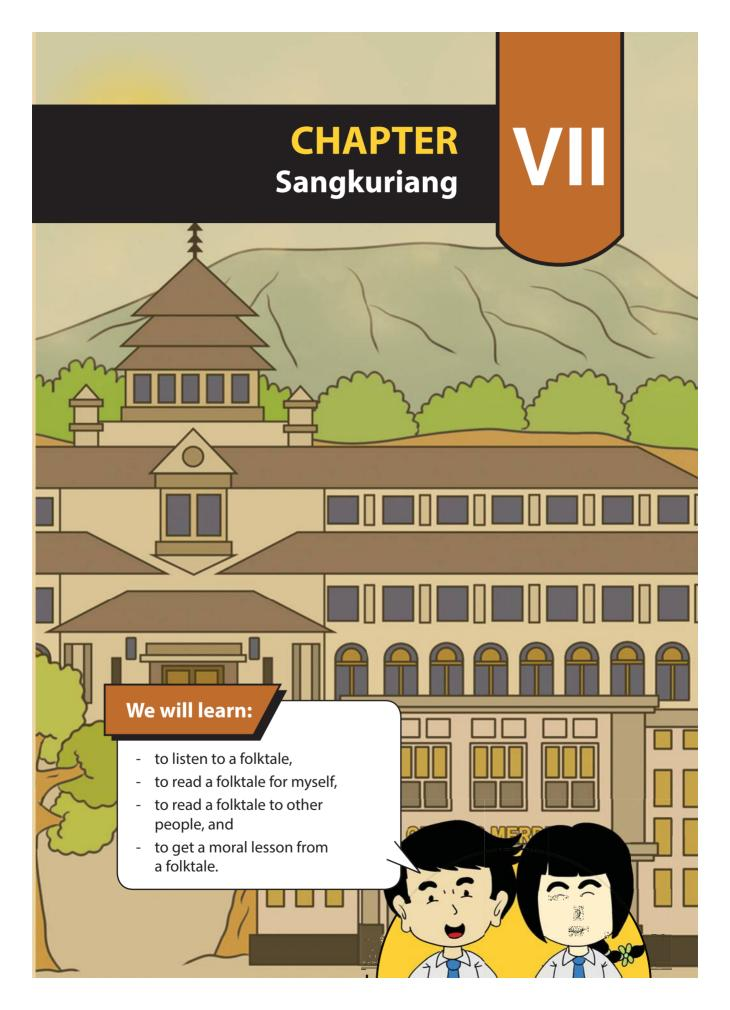
The activities I like most were

The activities I found most difficult were

What I need to do better is/are

130

Kelas IX SMP/MTs





We will listen to our teacher reading a folktale from West Java. The title is "Sangkuriang".



Here are what we will do. **First**, we will listen carefully to our teacher reading the folktale. During the time, you will answer some questions about the story. **Then**, one of us will write the complete story on the board. The rest of us will write the story on a piece of paper. **Finally**, we will ask and answer questions about the story.

We will use a dictionary. We will make sure we know the meaning of every word in the folktale. We will spell the words and use the punctuation marks correctly. While we are writing, we will say the words loudly, clearly, and correctly. If we have any problems, we will go to our teacher for help.

132



We will discuss what we can learn from "Sangkuriang".

Here are what we will do. **First**, we will read the questions carefully. **Second**, we will find the answer from the story in our notebook. **Then**, we will answer the questions orally. We can ask our teacher questions, too.

We will use a dictionary. We will make sure we know the meaning of every word in the folktale. We will spell the words and use the punctuation marks correctly. We will say the words loudly, clearly, and correctly.

- 1) Who was Dayang Sumbi? Describe her.
- 2) Who was Tumang? Why did Dayang Sumbi marry him?
- 3) Was Tumang a human being or a dog?
- 4) What did Sangkuriang know about Tumang?
- 5) One day Sangkuriang killed Tumang. Did he kill him because he was a bad son to his father? Why did he kill him?
- 6) If you were Dayang Sumbi, would you tell Sangkuriang the truth or would you keep the secret from him? Explain your answer.
- 7) What happened to Sangkuriang after he killed Tumang?
- 8) When Sangkuriang saw Dayang Sumbi, he proposed to marry her. Was he a bad son to his mother? Why did he want to marry her?
- 9) Why did Dayang Sumbi ask Sangkuriang to build a lake and a boat in one night?
- 10) Why could not Sangkuriang finish the boat?
- 11) How did the boat get upside down?
- 12) What have we learnt from the story?
 - a. You must not kill your parents.
 - b. You must not marry your mother.
 - c. You should not hide the truth.
 - d. You should accept the truth that you will get old.



Collecting Information

We will work in a group. We will read the story to each other.

Here are what we will do. **First**, we will listen carefully to our teacher reading the story. **Second**, we will repeat the story after the teacher, sentence by sentence. **Then**, in our group we will read the story to each other.

We will say the words loudly, clearly, and correctly. If we have any problems, we will go to our teacher for help. We will take turn and we will correct any mistakes we hear.

We will work in groups to fill in the blank spaces in the summary of "Sangkuriang".

Here are what we will do. **First**, we will handwrite the summary on a piece of paper or type it on a computer. **Second**, we will fill in the blank spaces with the right words from the right column.

> We will make sure we know the meaning of every word. We will use a dictionary. We will spell the words correctly. If we have any problems, we will go to our teacher for help.



Paragraph 1

Dayang Sumbi was a and kind-		
hearted princess, but she was		
very lazy. Her hobby was cloth.		
her weaving tool fell. Tumang,		
a dog, came to bring her		
back to her. As she had promised,		
she him. Tumang was actually		
a who had been cursed by a		
to become a dog. But sometimes		
he could back to a normal		
man. Dayang Sumbi and Tumang got one		
His name was Sangkuriang. He		
did not know that Tumang was his		
because he was a dog he was with		
him. Tumang always accompanied		
whenever he went hunting in the		

Sangkuriang witch turn whenever one day father male weaving tool married dog son woods beautiful sometimes man sadly



Paragraph 2

When he was twelve years old, Dayang		
Sumbi Sangkuriang to		
bring her a deer's But after		
many days in the, he could		
not find a He did not want		
to his mother, so he killed		
Tumang and his heart home		
and it to his mother. Because		
of her to Tumang, Dayang		
Sumbi it was his heart, not		
a heart. She got very angry		
Sangkuriang. She hit him with		
wood on his forehead, and		
him to go away		
wounded, Sangkuriang left her and the		

	leave
brought	
	village
gave	asked
badly	asked
baary	told
a piece of	
	love
knew	
	deer's
at	
deer	woods
	appoint
heart	appoint
	want

136 Kelas IX SMP/MTs

.

.



We will put the sentences in the following next three paragraphs of the story in a good order.

Here are what we will do. **First**, we will read all the sentences in each paragraph. **Second**, we will think the good order of the sentences in it. **Third**, we will handwrite the good order of the sentences in each paragraph on a piece of paper.

We will use a dictionary. We will make sure we know the meaning of every word in the folktale. We will spell the words and use the punctuation marks correctly. We will say the words loudly, clearly, and correctly. If we have any problem, we will go to our teacher for help.

Paragragh 3

- 1. He fell in love with her at the first sight.
- 2. She could never get older because she was granted eternal youth by the gods.
- 3. There he met a beautiful young woman.
- 4. He did not know that she was Dayang Sumbi.
- 5. One day Sangkuriang went back to his village.
- 6. He was big and strong.



Paragraph 4

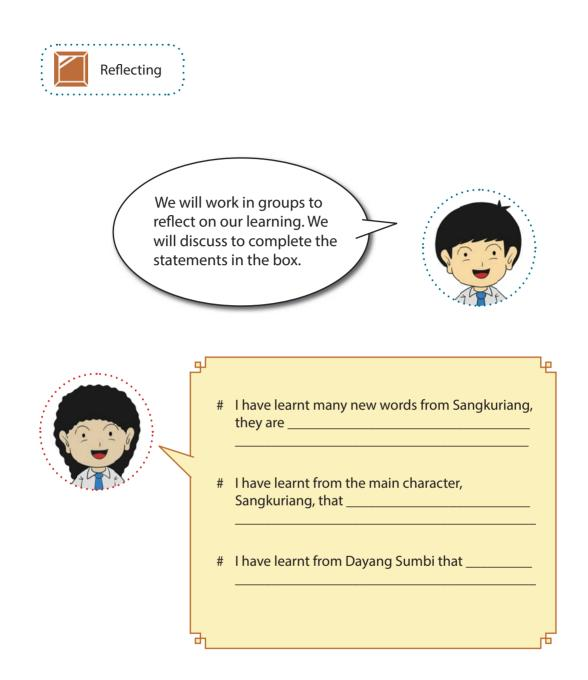
- 1. Then, she got an idea.
- 2. Dayang Sumbi saw the bad scar on his forehead.
- 3. She gave him a task which she thought was impossible for him to do.
- 4. She told him the truth again and again, but he would not believe her.
- 5. One day he approached Dayang Sumbi to propose her.
- 6. She asked him to make her a lake and a boat in one night.
- 7. She soon realized that he was her own son, Sangkuriang.
- 8. She was thinking hard to find a way not to marry him.
- 9. She did not know Sangkuriang had genies to help him to do the task.

Paragraph 5

- 1. Knowing Dayang Sumbi cheated him, Sangkuriang got very angry.
- 2. Dayang Sumbi got very worried.
- 3. She was thinking hard again to find a way to fail him.
- 4. The genies thought that the morning was almost broken.
- 5. It is now known as Mount Tangkuban Perahu.
- 6. By dawn both the lake and the boat were almost done.
- 7. She asked the people in the village to burn the woods in the east, so that the light made all the cocks in the village crow.
- 8. They ran away as fast as they could, leaving the boat unfinished.
- 9. Then, she had an idea.
- 10. He kicked the boat so hard that it went upside down.

Kelas IX SMP/MTs

138





We will listen to our teacher reading a folktale from Vietnam. The title is *"The Golden Star-Fruit Tree"*.

> Here are what we will do. We will listen carefully to our teacher reading the folktale. During the time, you will answer some questions about the story. We will ask our teacher questions, too.

We will use a dictionary. We will make sure we know the meaning of every word in the folktale. We will say the words loudly, clearly, and correctly.

THE GOLDEN STAR-FRUIT TREE

A long time ago, there was a rich old man living in Vietnam. He had two sons. They had very different attitudes. The older brother was very greedy, but the younger brother was very kind. When the old man died, the brothers divided his father's wealth into two parts. The big brother took almost everything. He gave his younger brother only a small piece of land, with a star-fruit tree in front of it. The younger brother did not mind. From then on he lived there and made his living only by selling star fruits from the tree.

Unfortunately, a very big raven often came and ate all the ripe fruits. At first, he was too afraid of the raven, and did not know what to do. But one day he dared to approach the raven. He begged to it not to eat the fruits. "If you eat the fruits, I will have nothing to sell to the market, and my family will starve."

Surprisingly the raven was not angry. He replied, "I need the fruits too. Can I have them and I'll pay you with gold. Bring a 1-meter long bag, and I'll



bring to a place full of gold and you can fill the bag full with gold." The younger brother then told his wife to make a 1-meter long bag. When the bag was done, he climbed on the raven's back and they flew to a place full of gold. He filled the bag full with gold, and then flew back home on the raven's back. From then on, the younger brother and his family could live happily in luxury.

On the commemoration of his father's death, he invited his older brother to come to his house. Thinking that his brother had a poor house, the big brother refused to come. But because his younger brother insisted, he and his wife finally decided to come. When they got to the younger brother's house, they were surprised to see that he was now very rich.

He asked his younger brother how he had got all his wealth, and the younger brother was happy to tell him the truth. Then, the greedy brother and his wife offered the younger brother to trade all their fortune for the star-fruit tree. The younger brother gladly accepted the offer. Soon the older brother and his family moved to the house with the star-fruit tree. When the raven came for the star fruits, the older brother made the same plea. As expected, the raven told him to bring a 1-meter long bag.

Because he was greedy, he asked his wife to make a much longer bag. When the bag was done, he climbed on the raven's back and then they flew to the place full of gold. He filled the big bag with gold. He also brought some gold in his pockets. On the way home, the load soon became too heavy for the raven. Unable to hang on, the raven swayed, and the greedy brother fell straight down to the sea with his bag and pockets full of gold. He sank very fast down the sea. The older brother finally died. He died because of his greediness.

Adapted from: www.vietspring.org/legend/caykhe.html, visited on 10 October 2014 at 10.44 pm



We will work in a group. We will read the story to each other.

Here are what we will do. **First**, we will carefully listen to our teacher reading the story. **Second**, we will repeat the story after the teacher, sentence by sentence. **Then**, in the group we will read the story to each other.

We will say the words loudly, clearly, and correctly. If we have any problems, we will go to our teacher for help. We will take turns reading and we will correct any mistakes we hear.

In our group we will identify the parts where the characters in 'Sangkuriang' and in 'The Golden Star-Fruit Tree' are introduced.

Here are what we will do. **First**, we will identify the parts where the characters in 'Sangkuriang' and in 'The Golden Star-Fruit Tree' are introduced. **Second**, we will handwrite our findings on a piece of paper with the heading 'The sentences to introduce the scenes and characters.' **Then**, we will share our work loudly and clearly to the class.

We will use a dictionary. We will make sure we know the meaning of every word in the folktale. We will spell the words and use the punctuation marks correctly. We will say the words loudly, clearly, and correctly. If we have any problem, we will go to our teacher for help.



In our group we will identify the parts where the characters in 'Sangkuriang' and in 'The Golden Star-Fruit Tree' face a problem.

Here are what we will do. **First**, we will identify the parts where the main character(s) in 'Sangkuriang' and in 'The Golden Star-Fruit Tree' face a problem. **Second**, we will handwrite our findings on a piece of paper with the heading 'The problems involving the characters in the story of ...'

While we are writing, we will say the words loudly, clearly, and correctly. If we have any problem, we will go to our teacher for help. Then, we will share our work loudly and clearly to the class.


In our group we will identify the parts where the problem in 'Sangkuriang' and in 'The Golden Star-Fruit Tree' face is resolved.

Here are what we are going to do. **First**, we will identify the parts where the problem in Sangkuriang and in The Golden Star-Fruit Tree is resolved. **Second**, we will handwrite our findings on a piece of paper with the heading 'The resolution of the problem'.

While we are writing, we will say the words loudly, clearly, and correctly. If we have any problem, we will go to our teacher for help. **Then**, we will share our work loudly and clearly to the class.



In our journal, every one of us will handwrite our reflection on our learning process. We will use English or Bahasa Indonesia.



My Journal

I have just learnt to

The activities I like most were

The activities I found most difficult were

What I need to do better is/are

144

Kelas IX SMP/MTs






We will play the roles of the speakers in the pictures.

Here are what we will do. **First**, we will listen carefully to our teacher reading each of the descriptions of four popular foods from Indonesia. **Second**, we will repeat the description after our teacher, sentence by sentence. **Then**, in groups we will play the roles of the speakers.

We will say the sentences loudly, clearly, and correctly.


Satay or 'sate' **is made** of chicken, beef, or lamb. 'Sate ayam' **is made** of chicken, 'sate kambing' is made of lamb, and 'sate sapi' **is made** of beef. Small pieces of meat **are marinated** in spicy soy sauce. Some pieces of well **marinated** meat **are skewered**. Then, on skewers, satay **is grilled** over very hot charcoal. It **is served** with peanut sauce or soy sauce.





'Lemper' **is made** of a handful lump of **steamed** glutinuous rice. It **is filled** with chicken or beef filling. Each piece **is wrapped** in a banana leaf, and the wrapping **is secured** on both ends with tooth picks or 'lidi'. 'Lemper' in the banana leaf **is steamed**, or **cooked** over a very hot barbeque or grill. If the glutinuous rice **is well-cooked** before 'lemper' **is filled** and **wrapped**, it **can be served** straight away with the banana leaf still green and fresh.

'Pempek' is a very popular food from South Sumatra. It **is made** of fish and tapioca starch. Fish, tapioca starch, and water **are mixed** to make thick dough. In different shapes and sizes, the dough **is boiled** until it floats. The **cooked** 'pempek' **is** then **deep-fried**. 'Pempek' **is served** with very thin sauce called 'cuko'. 'Cuko' **is made** of water, palm sugar, chilly, garlic, tamarind, and salt.



'Kerupuk' are very crunchy crackers. Different kinds of crackers **are** easily **found** everywhere in Indonesia. It **is made** of tapioca starch. It **is flavoured** with fish, shrimp, or garlic. 'Kerupuk' **is shaped** in thin pieces. The pieces of 'kerupuk' **are dried** under the sun until it is completely dry and hard. Very dry 'kerupuk' **is deep-fried** in hot cooking oil. Some kinds of 'kerupuk' **are fried** in very hot sand.



We will list the facts about the traditional foods stated by Udin, Siti, Lina and Beni. We will list eight facts about satay, six facts about 'lemper', seven facts about 'pempek', and eight facts about 'kerupuk'.

Here are what we will do. We will work in groups. **First**, we will study and copy the examples to our book. **Second**, we will read the descriptions carefully. **Third**, we will handwrite in our book the facts we find in the descriptions. **Finally**, we will underline the verb in every sentence.

> We will make sure we know the meaning of every word. We will use a dictionary. We will spell the words and use the punctuation marks correctly. While we are writing, we will say the sentences loudly, clearly, and correctly. If we have any problems, we will go to our teacher for help.

- 1. Eight facts about Satay stated by Udin.
 - 1) Satay or 'sate' <u>is made</u> of chicken, beef, or lamb.
 - 2) 'Sate ayam' is made of chicken.
 - 3) 'Sate kambing' <u>is made</u> of lamb.
 - 4) Etc.




In the conversations below, some tourists who have been to Indonesia are talking about some Indonesian arts. We will play the roles of the speakers in the pictures.



Here are what we will do. **First**, we will listen carefully to our teacher reading each of the conversations. **Second**, we will repeat the conversations after the teacher, sentence by sentence. **Then**, in groups we will play the roles of the speakers in the conversations.

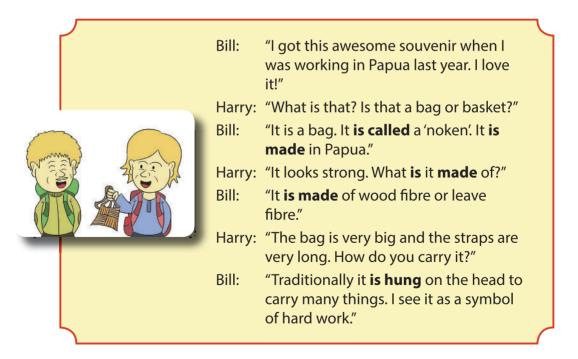
We will say the sentences loudly, clearly, and correctly.



- Bill: "This awesome gift **was given** to me by my friend."
- Harry: "Wow, that looks nice! What **is it** called? Is that made in Indonesia?"
 - "Yes, it is. This **is called** an 'angklung'. 'Angklung' is a musical instrument from the Sundanese culture of West Java. It **is made** of bamboo. It **is used** to play not only traditional but also modern music."



Bill:	"That cloth looks beautiful! Is it made in Indonesia?"	
Harry:	"Yes, it is a traditional cloth from the Batak culture, North Sumatra. It is called 'ulos'"	
Bill:	"How do they wear it? When?"	
Harry:	"It is worn by men and women in ceremonial events like weddings and funerals. It is usually draped over one shoulder. Sometimes it is worn to cover both shoulders."	
Bill:	"What is it made of?"	
Harry:	"Ulos is made of cotton thread. The thread is woven by hand."	





Bill: "The umbrella looks very artistic! I like the decoration of colourful flowers on it. Is that Indonesian art?"
Harry: "Yes. It **is called** 'payung geulis', or

a beautiful umbrella. It **is made** in Tasikmalaya of the West Java province."

Bill: "What is it made of?"

Harry: "It **is made** of plain waterproof paper or cloth. Then, pictures of colourful flowers **are painted** or **embroidered** on the outer part of the paper umbrellas."



Bill: "Awesome!"



We will work in groups to complete the sentences with the suitable verbs in the passive voice. We remember that each verb consists of two words.

Here are what we will do. **First**, we will study the examples carefully. **Second**, we will read each situation carefully. **Third**, we will discuss and decide the answers to fill in the blank spaces. **Finally**, we will handwrite the complete statements in our notebook. **Then**, we will underline the verbs in every sentence.

> We will make sure we know the meaning of every word and spell it correctly. We will use a dictionary. We will use the punctuation marks carefully, too. While we are writing, we will say the words loudly, clearly and correctly.


Collecting Information
•••••••••••••••••••••••••••••••••••••••

1.	This musical instrument Indonesia. It is from Sunda, West Jav to play traditional as w	va. It of bamb	
	This musical instrument <u>is called</u> an a It is from Sunda, West Java. It <u>is made</u> traditional as well as modern music.	5 5	
2.	This cloth an <i>ulos</i> . It Indonesia. It in special funerals. It on one's sho of cotton. It	events like weddings and oulder or both shoulders. I	
3.	This bag a <i>noken</i> . It bag is very strong because it It to carry many things	of wood fibre or lea	ve fibre.
4.	The beautiful umbrella Tasikmalaya, Indonesia. It cloth. Beautiful pictures of flowers _ On cloth umbrellas, the pictures	of plain waterproof pa on paper umb	per or



Collecting Information

We will be drilled by our teacher to say the verbs in four different forms. We will use the verbs in this chapter.



Here are what we will do. **First**, we will do a written task in our group. We will copy the table with the verbs in the four forms to our notebooks. We will handwrite the work. **Second**, we will be drilled by our teacher to say the verbs in the four forms, orally. We must not see the table. Our teacher will say the "to..." form, and we will say the other three forms. We will do it very fast.

We will use a dictionary. We will spell the words and use the punctuation marks correctly. While writing, we will say the words loudly, clearly, and correctly. If we have any problems, we will go to our teacher for help.

No.	to-	Present	Past	For the Passive Voice
1.	to make	make	made	made
2.	to marinate	marinate	marinated	marinated
3.	to skewer	skewer	skewered	skewered
4.	to grill	grill	grilled	grilled
5.	to serve	serve	served	served
6.				

	Collecting Information
· · · · · · · ·	•••••

7.		
8.		
9.		
10.		
11.		
12.		
13.		
14.		
15.		
16.		
17.		
18.		
19.		
20.		
21.		
22.		
23.		
24.		



We will work in groups to reflect on our learning. We will discuss to complete the statements in the box.

Щ



Ŀр



Now I know that the verb in the passive voice consists of two words, BE and the main verb in the last column (in past participle), for example _____

(get some examples from the texts you have learned).

The verb 'is' and 'are' are the variations of the verb BE in the simple present tense.

The passive voice verb is very useful to describe objects.



We will listen carefully to our teacher reading four texts taken from an encyclopedia and a science book, one by one.

Here are what we will do. **First**, we will carefully listen to our teacher reading each text. **Then**, in groups we will learn to read the text to each other. **Finally**, we will discuss the form and function of the bolded verbs with our teacher.

We will say the sentences loudly, clearly, and correctly.

Rocks

Rocks are very hard materials. Some rocks contain metals. They **are called** ores. Others contain fossils of animals or plants that die millions of years ago. Many rocks contain crystals. A few rock crystals, such as diamond, are extremely valuable because they are very rare. These crystals **are called** gems. Some rocks, such as sandstone, **are made** when mud or grains of sand **are** slowly **squashed** together.

(Adapted from Science Made Easy, 2008, p. 16)



Fabrics

Fabrics **are used** around the house to make clothes, curtains, towels and furniture coverings. Fabrics such as cotton, linen, wool and silk **are made** from natural fibres, which come from plants and animals. Fabrics **can** also **be made** of plastic, or a mixture of plastic and natural fibres. Fabrics have different properties. For example, some are tough, while others wear away quickly.

(Adapted from: Science Made Easy, 2008, p. 12)

Chickens

Chickens **are kept** as farm animals all over the world. They **are related** to wild birds that were tamed by humans over 4,000 years ago. Chickens can fly for short distances, but they prefer to walk or run.

Farmyard chickens eat seeds and small insects. They will also peck grain that **is sprinkled** on the ground. On some big farms, however, hens **are fed** on special food and kept in small cages.

Male chickens **are called** cockerels and have large crests on their heads and a ruff of long feathers round their necks. They often make a loud crow, especially at daybreak. Female chickens **are called** hens. They are smaller and less colourful than cockerels. Hens **are kept** for both their meat and their eggs.

(Adapted from: The Little Animal Encyclopedia, 2001, p. 35)



Cows and Bulls

Female cattle **are called** cows and the males **are called** bulls. They **are kept** on farms all over the world for their meat, called beef, and for their milk. We also use their hides (skin) to make leather shoes and clothes.

Female cattle that **are reared** for their milk **are called** dairy cows. Twice a day they **are brought** in from the fields **to be milked**. Special machines suck the milk from the cow's udder.

Although they are not clever animals, cattle are very strong. In many parts of the world, they **are used** to pull ploughs and carts.

(Adapted from: *The Little Animal Encyclopedia*, 2001, p. 41)



We will work in groups to identify the uses of the passive voice. 1. To state the objects' identities; 2. To state the materials that make the objects; 3. To state the functions of the objects; 4. To state what happen/happened to the objects.



Here are what we will do. **First**, we will copy and study the examples carefully. **Second**, we will read the texts carefully to find statements that match each of the use of the passive voice. **Third**, we will identify the statements that match each function. **Then**, every one of us will handwrite the work in our notebooks.

We will use a dictionary. We will spell the words and use the punctuation marks correctly. We will also say the sentences loudly, clearly, and correctly. If we have any problems, we will go to our teacher for help.



To state the objects' identities

No.	Sentences in the Passive Voice	Title of Text
1.	They are called ores.	Rocks
2.	These crystals are called gems.	Rocks
3.		
4.		
5.		
6.		

To state the materials that make the objects

No.	Sentences in the Passive Voice	Title of Text
1.	Fabrics can also be made of plastic, or a mixture of plastic and natural fibres.	Fabrics

To state the functions of the objects

No.	Sentences in the Passive Voice	Title of Text
1.	Fabrics are used around the house to make clothes, curtains, towels and furniture coverings.	Fabrics
2.		

Bahasa Inggris / Think Globally Act Locally



To state what happen/happened to the objects

No.	Sentences in the Passive Voice	Title of Text
1.	Some rocks, such as sandstone, are made when mud or grains of sand are slowly squashed together.	Rocks
2.		
3.		
4.		
5.		
6.		
7.		



We will work in groups. We will state five facts to describe some objects from our local culture. 1. Two traditional foods; 2. Two traditional handicrafts; 3. Two local animals.

Here are what we will do. **First**, we will discuss and decide what objects to describe. **Then**, we will discuss and decide five facts about about each object, and state them in the passive voice. We will use the words we have learned in this chapter. **Finally**, every one of us will handwrite the description in our notebooks.

> We will use a dictionary. We will spell the words and use the punctuation marks correctly. While we are writing, we will also say the sentences loudly, clearly, and correctly. If we have any problems, we will go to our teacher for help.





In our journal, every one of us will handwrite our reflection on our learning process. We will use English or Bahasa Indonesia.

My Journal

I have just learnt to

The activities I like most were

The activities I found most difficult were

What I need to do better is/are

164

Kelas IX SMP/MTs

CHAPTER What is it?

IX

We will learn:

to obtain and share information about things, animals, natural phenomena, and social phenomena, in order to get the general knowledge about them.



Observing & Asking Questions

We will listen and read two texts about animals that also live in Indonesia, the "Buffalo" and the "Bat". We can find of texts in an animal encyclopedia.

> Here are what we will do. **First**, we will carefully listen to the teacher reading each of the texts. **Second**, we will repeat the texts after the teacher, sentence by sentence. **Finally**, in the group we will learn to read the texts to each other.

We will say the sentences loudly, clearly, and correctly.

Buffalo

Buffalo are big, strong, dark-coloured mammals with huge horns. African buffalo live in herds of several hundred – usually near water, as they love to wallow in mud. African buffalo have very bad tempers, so humans have never managed to tame them.

Water buffalo are found in the wetter areas of Asia. Few are found in the wild now and they are mostly kept as farm animals. Water buffalo have been domesticated for 3,000 years. They are used to pull carts and ploughs, but they can be kept for their meat, milk, and hides. Only a few survive in the wild in Asia, but buffalo are released to run free in the swamps of the Northern Territory of Australia.

(Adapted from The Little Animal Encyclopedia, 2001, p. 26)





Bat

Bats have big ears, furry bodies and wings like leather. They are nocturnal mammals. This means they sleep in caves and attics during the day and fly out to feed at night-time.

Bats are the only mammals that can fly. They are very fast and acrobatic. When they chase after insects, they twist and turn in mid-air. Bats use sound to catch insects in the darkness. They send out high-pitched squeals that humans cannot hear. The echoes that bounce back tell the bats exactly where they will find their prey.

Flying foxes, or fruit bats, are large bats that live in tropical Africa and Asia. They mainly eat fruit. Flying foxes are important because they help to spread the pollen and seeds of many plants.

(Adapted from The Little Animal Encyclopedia, 2001, p. 19)



We will look closely at the texts of "Buffalo" and "Bat" by using a table of analysis below.

Here are what we will do. **First**, we will study the examples carefully. **Second**, we will read each situation carefully. **Third**, we will discuss and decide the answers to fill in the blank spaces. **Finally**, we will handwrite the complete statements in our notebook. **Then**, we will underline the verbs in every sentence.

> We will make sure we know the meaning of every word and spell it correctly. We will use a dictionary. We will use the punctuation marks carefully, too. While we are writing, we will say the words loudly, clearly and correctly.



Buffalo

MAIN IDEA			
Species	Buffalo are big, strong, dark-coloured mammals with huge horns		
	DETAILED FACTS		
Habitat	 Water buffalo <u>are found</u> in the wetter areas of Asia. Few <u>are found</u> in the wild now Only a few <u>survive</u> in the wild in Asia, but buffalo <u>are released to run free</u> in the swamps of the Northern Territory of Australia. 		
Habits	 African buffalo<u>live</u> in herds of several hundred – usually near water, as they love to wallow in mud. 		
Physical characteristics	Buffalo are big, strong, dark-coloured mammals with huge horns		
Emotional characteristics	 African buffalo <u>have</u> very bad tempers, so humans <u>have</u> never <u>managed</u> to tame them. Water buffalo <u>have been domesticated</u> for 3,000 years. 		
Functions	 They <u>are</u> mostly <u>kept</u> as farm animals. They <u>are used</u> to pull carts and ploughs, but they <u>can be kept</u> for their meat, milk, and hides. 		



BAT

MAIN IDEA			
Species	 They <u>are</u> nocturnal mammals. Bats <u>are</u> the only mammals that <u>can fly</u>. Flying foxes, or fruit bats, <u>are</u> large bats that live in tropical Africa and Asia. 		
	DETAILED FACTS		
Habitat	This means they sleep in caves and attics during the day.		
Habits	 This means they <u>sleep</u> in caves and attics during the day and <u>fly</u> out <u>to feed</u> at night-time. When they <u>chase</u> after insects, they <u>twist</u> and <u>turn</u> in mid-air. Bats <u>use</u> sound <u>to catch</u> insects in the darkness. They <u>send</u> out high-pitched squeals that humans cannot hear. The echoes that <u>bounce</u> back <u>tell</u> the bats exactly where they will find their prey. They [flying foxes] mainly eat fruit. 		
Physical characteristics	 Bats <u>have</u> big ears, furry bodies and wings like leather. They <u>are</u> very fast and acrobatic. 		
Emotional characteristics	No information available		
Functions	Flying foxes are important because they help to spread the pollen and seeds of many plants.		

Kelas IX SMP/MTs



We will learn to present the texts orally. We will use the presentation guide.



Here are what we will do. **First**, we will listen and repeat each text with guiding sentences after the teacher, sentence by sentence. **Second**, in each group we will learn to present the analysis of each text to each other orally.

We will say the sentences loudly, clearly, and correctly. If we have any problems, we will go to our teacher for help.





Here are the facts about the buffalo stated in the text.

There is one fact about their species. They are big, strong, dark-coloured mammals with huge horns.

There are four facts about their habitats. One, Water buffalo are found in the wetter areas of Asia. **Two**, few are found in the wild now. **Three**, only a few survive in the wild in Asia. **Four**, buffalo are released to run free in the swamps of the Northern Territory of Australia.

There are two facts about their habits. One, African buffalo live in herds of several hundred – usually near water. **Two**, they love to wallow in mud.

There is one fact about their physical characteristics. Buffalo are big, strong, dark-coloured, with huge horns.

There are two facts about their emotional

characteristics. One, African buffalo have very bad tempers, so humans have never managed to tame them. **Two**, water buffalo have been domesticated for 3,000 years.

There are three facts about the functions of water buffalo to human beings. One, they [water buffalo] are mostly kept as farm animals. Two, they are used to pull carts and ploughs. Three, they can be kept for their meat, milk, and hides.

Kelas IX SMP/MTs





Here are the facts about the bat stated in the text.

There are three facts about their species stated in the text. One, they are nocturnal mammals. Two, bats are the only mammals that can fly. Three, Flying foxes, or fruit bats, are large bats that live in tropical Africa and Asia.

There is one fact about their habitats. This means they sleep in caves and attics during the day.

There are seven facts about their habits stated in the text. One, This means they sleep in caves and attics during the day. Two, they fly out to feed at night-time. Three, they chase after insects. Four, they twist and turn in mid-air. Five, bats use sound to catch insects in the darkness. Six, they send out high-pitched squeals that humans cannot hear.

The echoes that bounce back tell the bats exactly where they will find their prey. And **seven**, they, or flying foxes, mainly eat fruit.

There are two facts about their physical characteristics. One, bats have big ears, furry bodies and wings like leather. **Two**, they are very fast and acrobatic.

There is no information available about their emotional characteristics.

There is only one fact about their functions to human beings. Flying foxes are important because they help to spread the pollen and seeds of many plants.



Collecting Information

We will read three more texts about animals that live in Indonesia: the dragonfly and damselfly, grasshopper, and fish. These texts have been adopted from an encyclopedia.

Here are what we will do. **First**, we will listen carefully to the teacher reading each of the texts. **Second**, we will repeat the texts after the teacher, sentence by sentence. **Then**, in groups we will learn to present each of the texts to each other orally.

We will say the sentences loudly, clearly, and correctly.

Dragonfly and Damselfly

Dragonflies are the fastest flying insects. They swoop over the streams and ponds up to 90 kilometres per hour. Damselflies have longer, thinner bodies and are more delicate, with a slow, fluttering flight. The wings of the damselfly are almost transparent. They shimmer as the damselfly searches for small insects to eat.

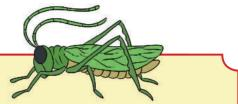
Dragonflies and damselflies live near water. They lay their eggs on plants. When they hatch, the young ones, called nymphs, come out of the eggs. They feed on other water creatures, and after two years the nymphs grow into adults.



(Adapted from The Little Animal Encyclopedia, 2001, p. 51)

Kelas IX SMP/MTs






Grasshopper

Grasshoppers are insects that prefer to hop on their long back legs rather than fly. Males 'sing' to attract mates – grasshoppers do this by rubbing their back legs together.

Grasshoppers have very strong muscles in their long back legs and an amazing spring in their knees. The grasshopper can jump 12 times its own length – this would be like a child jumping over a house!

(Adapted from The Little Animal Encyclopedia, 2001, p. 43)



Fish

Fish live in saltwater and freshwater all over the world. They come in many different shapes and sizes, but most are covered in scales and have strong fins for swimming. A fish's scales all lie in the same direction to help the fish slip through water.

Like us, fish need oxygen to live. But instead of breathing air, they absorb the oxygen in water. Water enters the mouth and is swept over the gills. The oxygen passes from the water into tiny blood vessels in the gills.

Fish often swim in groups called shoals. One reason they do this is for protection. Many fish together can confuse a predator. This makes it hard for the predator to single out a fish.

(Adapted from The Amazing World of Living Things, no date, p. 75)



Collecting Information

We will look closely at the three texts by using the same table of analysis.



Here are what we will do. We will work in groups. **First**, we will choose two from three texts to be analyzed. **Second**, we will discuss to fill in the tables with the facts stated in the texts. **Then**, every one of us will handwrite the analysis in the notebook or type it on a computer. **Finally**, in our group we will learn to present our analysis of the two texts orally to each other.

We will use a dictionary. We will spell the words and use the punctuation marks correctly. We will say the sentences loudly, clearly, and correctly. If we have any problems, we will go to our teacher for help.



We have learnt some texts about animals. Now, we will read texts about non-living objects.

Here are what we will do. **First**, we will listen carefully to the teacher reading each of the texts. **Second**, we will repeat the texts after the teacher, sentence by sentence. **Then**, in our groups we will learn to read each text to each other.

We will say the sentences loudly, clearly, and correctly.

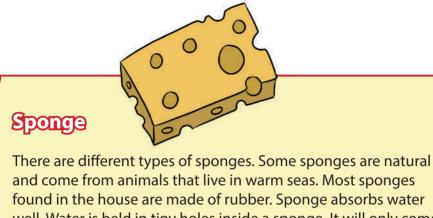
MATERIALS

Our world is made up of many different materials. Metals come from rocks. Wood comes from trees. Plastics and glass are made in factories. Ceramics are made of mud and clay. Most fabrics are made of parts of plants or animals. We use all these materials to build our homes and to make the things we use every day.

A material that soaks up water well is said to be absorbent. A material that resists water is said to be waterproof. Tissues are made of a special absorbent paper.

Some materials, such as metal, feel cold when you touch them because they draw the heat from your hand. They are said to be good thermal conductors. Other materials, such as wood, feel warm to the touch. They do not draw heat from your hand and are said to be good thermal insulators.





well. Water is held in tiny holes inside a sponge. It will only come out when the sponge is squeezed. The best sponges mop up lots of water.

(Adapted from *Learn Science*, Dorling Kimberley, 2010)



Fabrila

There are different kind of fabrics. Fabrics such as cotton, linen, wool and silk are made of natural fibres, which come from plants and animals. Fabrics can also be made of plastic, or a mixture of plastic and natural fibres. Fabrics have different properties. For example, some are tough, while others wear away quickly. Fabrics are used around the house to make clothes, curtains, towels and furniture coverings.

(Adapted from *Learn Science*, Dorling Kimberley, 2010)



Wood

Wood is a natural material. It comes from the trunks and branches of trees. Different trees produce different kinds of wood. Some woods, such as oak, are very hard. Others, such as blasa, are very soft. Most woods are light enough to float but some, such as ebony, sink. Wood has a distinctive smell. When you hit it with a hammer, it has a distinctive sound.

Some woods, such as ebony, are so hard that it is almost impossible to saw or knock a nail into them. Balsa wood is so soft you can easily break it with your fingers. Different woods are chosen to make different types of furniture, depending on how strong the furniture needs to be.

(Adapted from Learn Science, Dorling Kimberley, 2010)



We will look closely at the texts by using a similar table of analysis.



Here are what we will do. We will work in groups. **First**, we will study the example carefully. **Second**, we will choose two from three texts to be analyzed. Third, we will discuss to fill in the tables with the facts stated in the text, like the examples. **Then**, every one of us will handwrite the analysis in the notebook or type it on a computer. **Finally**, we will present our analysis of the two texts orally to each other.

We will use a dictionary. We will spell the words and use the punctuation marks correctly. We will say the sentences loudly, clearly, and correctly. If we have any problems, we will go to our teacher for help.



Materials

	MAIN IDEA
Class	 A material that <u>soaks</u> up water well <u>is said</u> <u>to be</u> absorbent. A material that <u>resists</u> water <u>is said to be</u> waterproof.
DETAILED FACTS	
Materials	 Our world is made up of many different materials. Metals come from rocks. Wood comes from trees. Plastics and glass are made in factories. Ceramics are made of mud and clay. Most fabrics are made of parts of plants or animals. Tissues are made of a special absorbent paper.
Characteristics	 Some materials, such as metal, feel cold when you touch them because they draw the heat from your hand. They are said to be good thermal conductors. Other materials, such as wood, feel warm to the touch. They do not draw heat from your hand and are said to be good thermal insulators.
Functions	We use all these materials to build our homes and to make the things we use every day.



Now, we will work with two texts that are not punctuated at all. We will read them carefully in order to punctuate them properly, one by one. The texts are all about social phenomena. First we will study the example.

Here are what we will do. We will work in groups. **First**, we will read the text about 'tax' that is not punctuated. We will read carefully to identify the sentences in the text. We will do it orally. We will not see the punctuated text yet. **Second**, we will rewrite and punctuate the text. **Third**, we will read our sentences loudly to check if they are meaningful. **Finally**, we will check if they match the well punctuated text below.

We will say the sentences loudly, clearly, and correctly.

Not Punctuated

tax

responsible citizens and companies pay tax regularly tax is money that is paid to the government there are different kinds of tax income tax property tax service tax sales tax and so on tax is also paid on goods and services people pay tax according to their income and business pay tax according to their profits the money that the government gets from tax is often called taxpayers' money with tax-payers' money the government can do many useful programs that benefit the citizens the government can build and maintain roads public transportation healthcare system education sanitation public safety and so on good public services can only be realized if people and business companies pay tax



Properly Punctuated

Тах

Responsible citizens and companies pay tax regularly. Tax is money that is paid to the government. There are different kinds of tax: income tax, property tax, service tax, sales tax, and so on. Tax is also paid on goods and services. People pay tax according to their income and business pay tax according to their profits. The money that the government gets from tax is often called tax-payers' money. With tax-payers' money the government can do many useful programs that benefit the citizens. The government can build and maintain roads, public transportation, health-care system, education, sanitation, public safety, and so on. Good public services can only be realized if people and business companies pay tax.

Now, we will study the example to analyse the text.



Here are what we will do. We will work in groups. **First**, we will copy the table that analyses the text entitled 'Tax' in our notebooks. We will handwrite it. **Second**, in the group we will learn to present the analysis of the texts orally to each other.

We will spell the words and use the punctuation marks correctly. We will say the sentences loudly, clearly, and correctly. If we have any problems, we will go to our teacher for help.



Тах

	MAIN IDEA
Definition	 Tax is money that is paid to the government. The money that the government gets from tax is often called tax-payers' money.
DETAILED FACTS	
Elements	 There are different kinds of tax: income tax, property tax, service tax, sales tax, and so on. Tax is also paid on goods and services.
Characteristics	 Responsible citizens and companies pay tax regularly. People pay tax according to their income and business pay tax according to their profits.
Functions	 With tax-payers' money the government can do many useful programs that benefit the citizens. The government can build and maintain roads, public transportation, health-care system, education, sanitation, public safety, and so on. Good public services can only be realized if people and business companies pay tax.



Now, we will do the same with two texts that are not punctuated at all. We will punctuate them. One text is about family, and the other one is about neighbourhood.

Here are what we will do. We will work in groups. **First**, we will read each text carefully in order to identify the sentences in the texts. We will do it orally. **Second**, we will rewrite and punctuate the text. This is the first draft. **Third**, we will read the sentences in the text to each other to check if they are meaningful. **Then**, we will write the final form of the texts. **Finally**, we will read the whole text to the class.

We will say the sentences loudly, clearly, and correctly.



family

a family is a group of people who live together in the same house a complete family consists of parents and one or more children it is called a nuclear family in many countries a family can be extended to include relatives such as grandparents uncles aunts cousins nephews and nieces living together under the same house this big family is called an extended family the members of a family share the housework and take care of each other with the family we feel safe and happy to go home means to return to our family in order to have a rest to watch tv to eat together and to share happiness and sadness with each other with our family we grow up to be healthy and useful individuals

(Adapted from https://en.wikipedia.org/wiki/Family)

neighbourhood

a neighbourhood is a social community within a city, town or village a neighbourhood is made up of families who live near each other as neighbours there is a lot of face-to-face interaction among them neighbourhoods have many benefits for the members a strong and closely related neighbourhood is a safe environment for the children to grow up mothers and girls can also learn certain skills like cooking and knitting from each other with little or no money there are many enjoyable neighbourhood activities too like sports and celebrations neighbourhoods also protect the families from crimes

(Adapted from https://en.wikipedia.org/wiki/Neighbourhood)

Communicating

Now, we will analyse each text using a different table of analysis below.

Here are what we will do. We will work in groups. **First**, we will discuss to fill in the tables with the facts stated on the text, like the examples. **Then**, every one of us will handwrite the analysis in the notebook or type it on a computer. **Finally**, we will present our analysis of the two texts orally to each other.

We will spell the words and use the punctuation marks correctly. We will say the sentences loudly, clearly, and correctly. If we have any problems, we will go to our teacher for help.

MAIN IDEA	
Definition	1) 2)
	DETAILED FACTS
Elements	1) 2)
Characteristics	1) 2)
Functions	1) 2)



Family

	MAIN IDEA
Definition	 A family <u>is</u> a group of people who live together in the same house. It <u>is called</u> a nuclear family. This big family <u>is called</u> an extended family.
	DETAILED FACTS
Elements	 A complete family <u>consists</u> of parents and one or more children. In many countries, a family <u>can be extended</u> <u>to include</u> relatives such as grandparents, uncles, aunts, cousins, nephews and nieces living together under the same house.
Characteristics	The members of a family share the housework and take care of each other.
Functions	 With the family we <u>feel</u> safe and happy. <u>To go</u> home means <u>to return</u> to our family in order have a rest, <u>to watch</u> TV, <u>to eat</u> together, and <u>to share</u> happiness and sadness with each other. With our family we <u>grow</u> up to be healthy and useful individuals.



Now, we write one text about an animal, one text about a non-living thing, and one text about people.

Here are what we will do. We will work in group. **First**, we will choose one from the three objects:

1) ant, cockroach, mouse

2) desk, blackboard, bench

3) sport team, English club, boy scouting

Second, we will discuss to find ideas to write. We will use the same table to help us. Third, we will put the ideas into effective sentences, like those in the texts we have studied here. We will do it one part at a time. Fourth, we will read the sentences in the text to each other to check if they are meaningful. Then, we will write the final form of the texts on a piece of paper. Finally, we will present our texts on the wall of classroom. We will answer the questions from the people who come to visit our texts. -

We will use a dictionary. We will spell the words and use the punctuation marks correctly. We will say the sentences loudly, clearly, and correctly. If we have any problems, we will go to our teacher for help.





In our journal, every one of us will handwrite our reflection on our learning process. We will use English or Bahasa Indonesia.

My Journal

I have just learnt to

The activities I like most were

The activities I found most difficult were

What I need to do better is/are

190





We will read two advertisements, Fried Kepok Banana Sensation and Grandma's Sambal Uleg.

> Here are what we will do. **First**, we will listen carefully to our teacher reading the advertisements. **Second**, we will repeat after our teacher, sentence by sentence. **Then**, in groups we will learn to read the recipe to each other.

We will say the sentences loudly, clearly, and correctly.

Fried Kepok Banana Sensation

Come and taste our hot and sensational fried bananas of your choice

Chocolate banana -Coconut banana - Original banana IDR3,000/pack of 3 pieces Every Wednesday & Friday At the school canteen 12 pm – 3 pm Maria, 0812345678 Murni, 0812098765





Bahasa Inggris / Think Globally Act Locally



We will identify different kinds of information in the advertisements with a table of analysis.

Here are what we will do. We will work in groups. **First**, we will study the examples carefully and copy them in our notebooks. **Second**, we will identify the different kinds of information in the other advertisements and put them in the right rows.

> We will use a dictionary. We will spell the words and use the punctuation marks correctly. When we are writing, we will say the words loudly, clearly, and correctly. If we have any problems, we will go to our teacher for help.

· · · · · · · · · · · · · · · · · · ·	
Observing & Asking Questions	•••••••••••••••••••••••••••••••••••••••
	•

Goods/ services *	Fried kepok banana
Varieties	Chocolate, coconut, original
Price	IDR3,000/packs of 3 pieces
Time/Place	Wednesday & Friday, 12 pm – 3 pm At the school canteen
Contact number/email address	Maria, 0812345678 Murni, 0812098765
Selling points/promoting words	hot and sensational
*	Cross the one that does not refer to the object promoted.

Goods/ services *	
Varieties	
Price	Not available
Time/Place	
Contact number/email address	
Selling points/promoting words	

* Cross the one that does not refer to the object promoted.

Bahasa Inggris / Think Globally Act Locally


. . .

.

.



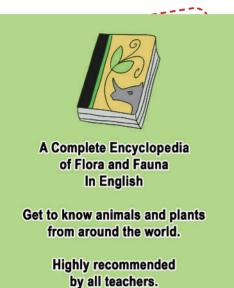
We will identify different kinds of information in some more advertisements with the same table of analysis.



Here are what we will do. We will work in groups. **First**, we will read the advertisements to each other. **Second**, we will identify the different kinds of information in the other advertisements and put them in the right rows.

We will use a dictionary. We will spell the words and use the punctuation marks correctly. While we are writing, we will say the words loudly, clearly, and correctly. If we have any problems, we will go to our teacher for help.





The school library

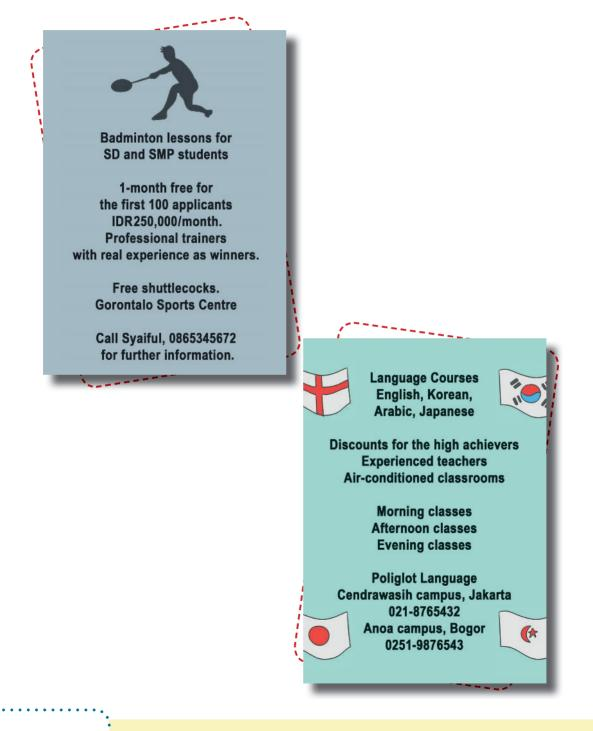
8 am to 1 pm

Story-Telling Competition For Grade 7 and Grade 8 students A special prize for the winner A complete set of 10 story books for children for the first five winners.

> Registration Pak Imam Adminstration Office, 8 am to 2 pm Monday to Friday

Bahasa Inggris / Think Globally Act Locally







We will analyse another kind of advertisement: the classified advertisement. We will identify different kinds of information in some more advertisements with the same table of analysis.

Here are what we will do. We will work in groups. **First**, we will read the advertisements to each other. **Second**, we will identify the different kinds of information in the other advertisements and put them in the right rows.

> We will use a dictionary. We will spell the words and use the punctuation marks correctly. While we are writing, we will say the words loudly, clearly, and correctly. If we have any problems, we will go to our teacher for help.



COURSES

ABC Indonesian Course for foreigners. Experienced & friendly teachers. We can come to your place. For further info, call 081201012 or lea@abc.com.

Bima English Course. English for children, SMP& SMA students. Interesting events in English. For further info, visit bimaenglish.com.

SERVICES

Free Jaipong Lesson. Every Saturday, 10 am – 12 pm, Bangsal Budaya, Sumedang. For further info call Asep Subagja at 0812128123.

Housework services. Need help to clean and fix your house? Services for your gutters, fences, floors, ditches. Call Heri, 08131940257.

ABCD Translation Service. English-Indonesian, Indonesian-English. Experienced translators. Free pick-up & delivery. 031-8627672.

GOODS

Brand new 2-bedroom houses. Ceramic floors, big sinks, shower and bath. Near market and bus terminal. Call Rumah Kita, 08159929439.

A 100-year-old antique cupboard. Solid teak wood. Newly polished. Delivered to your place for free. Call Ahmad, 021-28808080.

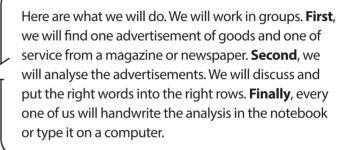
Motors of all brands. New and used. Good prices. Rianto, 0865234565

Books, magazines, novels, dictionaries, encyclopedias, CDs, etc. Old and new. Local and imported. Toko Buku Cerdas. Jl. Dwima 6-7 Blitar.





We will find one advertisement of goods and one advertisement of service from a magazine or a newspaper. We will use the same table to analyse the structure of each advertisement.



We will use a dictionary. We will spell the words and use the punctuation marks correctly. While we are writing, we will say the words loudly, clearly, and correctly. If we have any problems, we will go to our teacher for help.



In our journal, every one of us will handwrite our reflection on our learning process. We will use English or Bahasa Indonesia.



My Journal

I have just learnt to

The activities I like most were

The activities I found most difficult were

What I need to do better is/are

202

CHAPTER You can always come back home

X

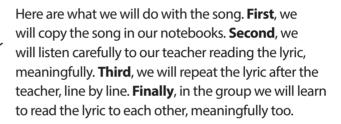
We will learn:

to get the message from a song.



Observing & Asking Questions

We will read the lyric of a song. If we want, we can download the song from YouTube. Here is a very good song about parents' nature to always protect their children. Their home is always open for their children to return for their protection.



We will say the words loudly, clearly, and correctly.

93 Million Miles

Jason Mraz

93 million miles from the Sun,

people get ready get ready,

'cause here it comes it's a light, a beautiful light,

over the horizon into our eyes

Oh, my my how beautiful, oh my beautiful mother

She told me, "Son in life you're gonna go far, and if you do it right you'll love where you are

Just know, that wherever you go, you can always come home"

204



240 thousand miles from the Moon, we've come a long way to belong here,

To share this view of the night, a glorious night,

over the horizon is another bright sky

Oh, my my how beautiful, oh my irrefutable father,

He told me, "Son sometimes it may seem dark, but the absence of the light is a necessary part.

Just know, you're never alone, you can always come back home" Ohh...ohh...ohh... 2x

You can always come back...back...

Every road is a slippery slope There is always a hand that you can hold on to. Looking deeper through the telescope You can see that your home's inside of you.

Just know, that wherever you go, no you're never alone, you will always get back home

Ohh...ohh...ohh... 5 x

93 million miles from the Sun,

people get ready get ready,

'cause here it comes it's a light, a beautiful light, over the horizon into our eyes...



We will read the lyric very carefully to understand the message. We will use some sentences that will guide us to do it. The sentences contain important messages in the song.

Here are what we will do. We will work in groups. **First**, we will read the guiding sentences carefully. **Second**, we will discuss to find the parts of the lyric that contain the given messages. **Then**, every one of us will handwrite the message and the sentences in our notebooks. We will first copy the examples. **Finally**, we will discuss the answers with our teacher.

> We will use a dictionary. We will spell the words and use the punctuation marks correctly. We will also say each word loudly, clearly, and correctly. If we have any problems, we will go to our teacher for help.



- 1. If you are a good person, you will always be happy wherever you are.
- 1. If you are a good person, you will always be happy wherever you are.

Son, in life you're gonna go far, and if you do it right you'll love where you are.

- 2. When you find a problem, don't worry, because there is always something that you can learn from it.
- 3. Your parents will always be with you and help you when you have a problem in your life.
- 4. Life is not always easy, but don't worry, your parents are always ready to help you.
- 5. In your life, when you have a problem, come to us and we will always be ready to help you.





In our journal, every one of us will handwrite our reflection on our learning process. We will use English or Bahasa Indonesia.

My Journal

I have just learnt to

The activities I like most were

The activities I found most difficult were

What I need to do better is/are

208





- A Key to Trees. (2010). Diunduh Agustus 27, 2014, dari http://www.gscdn.org/ library/cms/55/14255.pdf
- Baume, D. 1994. *Developing Learner Autonomy*. SEDA Paper 84. Edgbaston, Birmingham: SEDA Publication.
- Benson, P. 1997. The Philosophy and Politics of Learner Autonomy. In P. Benson dan P. Voller (Eds.). *Autonomy & Independence in Language Learning*. London: Longman.
- Benson, P. 1996. Concepts of Autonomy in Language Learning. In R. Pemberton, E.S.L. Li, W. W. F. Or dan H. D. Pierson. (Eds.). *Taking control: Autonomy in Language Learning*. Hongkong: Hongkong University Press.
- Boud, D. 1981. Toward Student Responsibility for Learning. In D. Boud. (Eds.) Developing Student Autonomy in Learning. London: Kogan Page.
- Breen, M.P. dan Mann, S.J. 1997. Shooting Arrows at the Sun: Perspectives on a Pedagogy for Autonomy. In P. Benson dan P. Voller (Eds.). *Autonomy & Independence in Language Learning*. London: Longman.
- Bruner, J. (1985). Vygotsky: A Historical and Conceptual Perspective. In J. V. Wertsch. (Eds.). *Culture, Communication and Cognition: Vygotskyan Perspective*. Cambridge: Cambridge University Press.
- Candlin, C.N. 1997. General editor's preface. In P. Benson dan P. Voller (Eds.). Autonomy & Independence in Language Learning. London: Longman.
- Candy, P.C. 1989. Constructivism and the Study of Self-Direction in Adult Learning. *Studies in the Education of Adults*, *21*, 95-116.
- Celce-Murcia, M., Dornyei, Z, & Thurrell, S. (1995). Communicative Competence: a Pedagogically Motivated Model with Content Specifications. In *Issues in Applied Linguistics*, 6(2), 5-35.
- Celce-Murcia, M., Olshtain, E. 2001. *Discourse and Context in Language Teaching:* A Guide for Language Teachers. UK: Cambridge University Press.

Kelas IX SMP/MTs

- Christie, F. (1987). Genres as choice. In I. Reid (eds.). *The Place of Genre in Learning: Current Debates*. Geelong, Australia: Typereader Publications no. 1, Centre for Studies in Literary Education, Deakin University.
- Christie, F. (2012). Language Education Throughout The School Years: A Functional Perspective. (Language Learning Research Club, University of Michigan). Chickhester, West Sussex: Wiley-Blackwell.
- Cope, B., & Kalantzis, M. (Eds.). (2000). Introduction: Multiliteracies: The Beginnings of an Idea. *Multiliteracies: Literacy Learning and the Design of Social Futures*. London: Routledge.
- Dyer, J., Gregersen, H., & Christensen, C. M. (2011). *The Innovator's DNA: Mastering the Five Skills of Disruptive Innovators*. Boston, Mass: Harvard Business Review Press.
- *Family.* (n.d.). Diunduh Agustus 27, 2014, dari https://en.wikipedia.org/wiki/ Family
- Gerot, L., & Wignell, P. (1995). *Making Sense of Functional Grammar*. Sydney: Antepodean Educational Enterprises.
- Kern, R. (2000). Literacy and Language Teaching. Oxford: Oxford University Press.
- Leech, G., & Svartvik, J. (1975). *A Communicative Grammar of English*. London: Longman Group.
- Halliday, M.A.K. (2004). *An Introduction to Functional Grammar*. London: Edward Arnold.
- Halliday, M.A.K. (1985). *Spoken and Written Language*. Geelong: Deakin University Press.
- Halliday, M.A.K., & Hasan, R. (1985). Language Context and Text: Aspects of Language in A Social -Semiotic Perspective. Victoria: Deakin University Press.
- Halliday, M.A.K., & Matthiessen, C.M.I.M. (2000). *Constructing Experience through Meaning: A Language Based Approach to Cognition*. London: Continuum.
- How did you get those holes in your jeans? (2010). Diunduh Agustus 27, 2014, dari http://www.gscdn.org/library/cms/82/14282.pdf
- Martin, J. R. (1989). *Factual Writing: Exploring and Challenging Social Reality*. Oxford: Oxford University Press.
- Martin, J. R. (1992). English Text: System and Structure. Amsterdam: John Benjamin.

- Material Things. (2010). Diunduh Agustus 27, 2014, dari http://www.gscdn.org/ library/cms/00/25700.pdf
- *Neighbourhood.* (n.d.). Diunduh Agustus 27, 2014, dari https://en.wikipedia.org/ wiki/Neighbourhood
- Sponge it up. (2010). Diunduh Agustus 27, 2014, dari http://www.gscdn.org/ library/cms/11/25711.pdf
- Swain, M. (1995). Three Functions of Output in Second Language Learning. In G. Cook and B. Seidlhofer. (Eds.). *Principle & Practice in Applied Linguistics: Studies in Honour of H. G. Widdowson*. Oxford: Oxford University Press.
- The little animal encyclopedia. (2001). London: Kingfisher.
- The New London Group. (Eds.). (2000). A Pedagogy of Multiliteracies Designing Social Futures. *Multiliteracies: Literacy Learning and the Design of Social Futures*. London: Routledge.
- Vygotsky, L. S. (1986). Thought and language. Cambridge: The MIT Press
- Vygotsky, L. S. (1979/1981). The Genesis of Higher Mental Functions. In J. V. Wertsch (Eds.). *The Concept of Activity in Soviet Psychology*. Armonk, NY: Sharpe.
- Vygotsky, L. S. (1978). *Mind in Society: The Development of Higher Psychological Processes*. Cambridge, Mass.: Harvard University Press.



Profil Penulis

Nama Lengkap : Siti Wachidah, Ph.D. Telp. Kantor/HP : 021-4896706 / 081319402577 E-mail : wachidahdjawad@yahoo.co.id Alamat Kantor : Gedung O, Kampus Universitas Negeri Jakarta, Jln. Rawamangun Muka, Jakarta Timur 13220 Bidang Keahlian: Pendidikan Bahasa Inggris



Riwayat Pekerjaan/Profesi dalam 10 Tahun Terakhir:

- 1. 2001—sekarang: Konsultan Pendidikan Bahasa Inggris
- 2. 1989—sekarang: Dosen Prodi Pendidikan Bahasa Inggris, UNJ

Riwayat Pendidikan Tinggi dan Tahun Belajar:

- 1. S3: Teaching of English to Speakers of other Languages (TESOL) (1996-2001)
- 2. S2: Teaching of English to Speakers of other Languages (TESOL) (1993-1994)
- 3. S1: Pendidikan Bahasa Inggris (1976-1982)

Judul Buku dan Tahun Terbit (10 Tahun Terakhir):

- 1. Buku Siswa Bahasa Inggris untuk SMP/MTs Kelas VII, Kemdikbud (2013)
- 2. Buku Guru Bahasa Inggris untuk SMP/MTs Kelas VII, Kemdikbud (2013)
- Buku Siswa Bahasa Inggris untuk SMP/MTs Kelas VII (Edisi Revisi 2014), Kemdikbud (2014)
- Buku Guru Bahasa Inggris untuk SMP/MTs Kelas VII (Edisi Revisi 2014), Kemdikbud, 2014
- 5. Buku Siswa Bahasa Inggris untuk SMP/MTs Kelas VIII, Kemdikbud (2014)
- 6. Buku Guru Bahasa Inggris untuk SMP/MTs Kelas VIII, Kemdikbud (2014)
- 7. Buku Siswa Bahasa Inggris untuk SMP/MTs Kelas IX, Kemdikbud (2015)
- 8. Buku Guru Bahasa Inggris untuk SMP/MTs Kelas IX, Kemdikbud (2015)
- 9. Buku Siswa Bahasa Inggris untuk SMP/MTs Kelas VII (Edisi Revisi 2018), Kemdikbud (2016)
- 10. Buku Guru Bahasa Inggris untuk SMP/MTs Kelas VII (Edisi Revisi 2018), Kemdikbud, 2016

Judul Penelitian dan Tahun Terbit (10 Tahun Terakhir):

- 1. "Wacana interaktif kelas antara guru dan siswa Kelas 1, 2, 3 SD dalam proses pembelajaran tematik", yang diterbitkan dalam *Jurnal Pendidikan Dasar* volume 11(1), tahun 2010.
- 2. "Tipe proses dalam berbagai teks dalam koran serta pengungkapannya dengan kelas kata verba bahasa Indonesia", yang diterbitkan dalam jurnal ilmiah *Linguistik Indonesia*, volume 28(2), tahun 2010
- 3. "Plagiarisme dalam kata-kata mahasiswa: Analisis teks dengan pendekatan fungsional" yang diterbitkan dalam jurnal ilmiah *Linguistik Indonesia* volume 31(2), tahun 2013.

Nama Lengkap : Asep Gunawan, S.Pd. Telp. Kantor/HP : 085 222 500 529 E-mail : asepgunawan2829@gmail.com Akun Facebook : Asep Taufik Jamaludin Gunawan Alamat Kantor : Jl. Garu 7 No. 18A, Babakan Sari, Kiaracondong, Bandung Bidang Keahlian: Pendidikan Bahasa Inggris

Riwayat Pekerjaan/Profesi dalam 10 Tahun Terakhir:

- 1. CoFounder dan Pengajar di Edu One Learning, Bandung (2015-sekarang)
- 2. Instruktur Bahasa Inggris di NASA Airline Education Center, Bandung (2014-sekarang)
- 3. Dosen Bahasa Inggris di STBA Sebelas April Sumedang (2012-2014)
- 4. Asisten Dosen di UPI Kampus Sumedang, STMIK Sebelas April Sumedang, dan Universitas Terbuka (2011-2012)
- 5. Pendiri dan Kepala Sekolah Mentari Preschool, Sumedang (2011-2014)
- 6. Wakil Kepala Sekolah bidang Kurikulum dan Guru *General English* TK-SD Al Irhaam Global Islamic School, Bandung (2009-2011)

Riwayat Pendidikan Tinggi dan Tahun Belajar:

- 1. S1: Pendidikan Bahasa Inggris, Fakultas Bahasa dan Seni, Universitas Pendidikan Indonesia (2004-2009)
- 2. S2: Pendidikan Bahasa Inggris, Sekolah Pascasarjana, Universitas Pendidikan Indonesia (2014-sekarang)

Judul Buku dan Tahun Terbit (10 Tahun Terakhir):

- 1. Buku Siswa Bahasa Inggris untuk SMP/MTs Kelas VII, Kemdikbud (2013)
- 2. Buku Guru Bahasa Inggris untuk SMP/MTs Kelas VII, Kemdikbud (2013)
- 3. Buku Siswa Bahasa Inggris untuk SMP/MTs Kelas VII (Edisi Revisi 2014), Kemdikbud (2014)
- 4. Buku Guru Bahasa Inggris untuk SMP/MTs Kelas VII (Edisi Revisi 2014), Kemdikbud (2014)
- 5. Buku Siswa Bahasa Inggris untuk SMP/MTs Kelas VIII, Kemdikbud, (2014)
- 6. Buku Guru Bahasa Inggris untuk SMP/MTs Kelas VIII, Kemdikbud (2014)
- 7. Buku Siswa Bahasa Inggris untuk SMP/MTs Kelas VII (Edisi Revisi 2018), Kemdikbud (2016)
- 8. Buku Guru Bahasa Inggris untuk SMP/MTs Kelas VII (Edisi Revisi 2018), Kemdikbud, 2016

Judul Penelitian dan Tahun Terbit (10 Tahun Terakhir):

- 1. Exploring Presentation Skills of Elementary School English Teachers with Different Educational Backgrounds (2009)
- 2. English and Children are not Nightmares (2009)
- 3. Proud to be Us as English Teachers (2011)
- 4. Adult Learners' Performances of Cambridge Young Learners Listening Test (2015)
- 5. Frame Factors in Integrating English and Islamic Value into Theme-Based Learning at Elementary School (2015)
- 6. Integrasi Pembelajaran Muatan Nasional dengan Pengetahuan Global dan Karakter Islami (2015)
- 7. Tongue Twister: A Tool to Improve Promoting Our Country (2015)

Kelas IX SMP/MTs



Nama Lengkap : Diyantari, M. App. Ling. Telp. Kantor/HP : 021-4896706/08561580069 E-mail : dy_unj@yahoo.com Akun Facebook : Diyan Tari Alamat Kantor : Jl. Rawamangun Muka, Kampus A, Universitas Negeri Jakarta Bidang Keahlian: Pendidikan Bahasa Inggris

Riwayat Pekerjaan/Profesi dalam 10 Tahun Terakhir:

- 1. 2015-2016 : Dosen di Program Studi Sastra Inggris Universitas Negeri Jakarta
- 2. 2007-2016 : Guru di Optima Language Universitas Yarsi, Jakarta
- 3. 2004-2005 : Staf di UNJ Language Center

Riwayat Pendidikan Tinggi dan Tahun Belajar:

- 1. S2 : Applied Linguistics La Trobe University, Melbourne, Australia (2010-2012)
- 2. S1 : Sastra Inggris Universitas Diponegoro (2009-2014)

Judul Buku dan Tahun Terbit (10 Tahun Terakhir):

- 1. English in Business Discourse (2015)
- 2. Buku Siswa Bahasa Inggris untuk SMP/MTs Kelas IX, Kemdikbud (2015)
- 3. Buku Guru Bahasa Inggris untuk SMP/MTs Kelas IX, Kemdikbud (2015)
- 4. Buku Siswa Bahasa Inggris untuk SMP/MTs Kelas VII (Edisi Revisi 2018), Kemdikbud (2016)
- Buku Guru Bahasa Inggris untuk SMP/MTs Kelas VII (Edisi Revisi 2018), Kemdikbud, 2016

Judul Penelitian dan Tahun Terbit (10 Tahun Terakhir):

- 1. Diskursus Poskolonial Indonesia dalam *Child of All Nations dan Anak Semua Bangsa*: Sebuah Studi Wacana Kritis (2014)
- 2. Creating a Mutual Understanding that Leads to a Better Local and International Students' Relationship in Melbourne, Australia (2013)
- 3. Reading: Take Away the 10-question Syndrome from Our Students (2010)
- 4. Self-Designed Classroom Project in Teacher Training (2010)



Profil Penelaah

Bandung-Sumedang Km.21, Jatir Bidang Keahlian: Kesusastraan Inggris dan Amerika Inggris, Kajian Poskolonial, Narati	
Riwayat Pekerjaan/Profesi dalam 10 Tahun Terakhir: 1. Sekretaris Program Studi Sastra Inggris Universitas P	adiadiaran (2016 sakarang)
 Sekretaris Program Studi Sastra Inggris Universitas P Pengajar Persiapan TOEFL dan IELTS di Pusat Bahasa Universitas Padjadjaran (2011 - 2014) 	
 Pengajar Program Pascasarjana (S2) Fakultas Ilmu Bu (2008 - 2010) 	daya Universitas Padjadjaran
 Sekretaris Program Studi Sastra Inggris Universitas P Sekretaris Koordinator Mata Kuliah Pengembangan 	
Universitas Padjadjaran (2006-2008)	
6. Dosen di Program Studi Sastra Inggris Universitas Pa	djadjaran (1999 - sekarang)
Riwayat Pendidikan Tinggi dan Tahun Belajar:	-fl/ant-st Constants on Franks
 S2: Faculty of Humanities/School of English/University (1991-1993) 	of Kent at Canterbury England
2. S1: Fakultas Sastra/Jurusan Sastra Inggris/Universitas	^p adjadjaran (1995-1999)
 Judul Buku yang Pernah Ditelaah (10 Tahun Terakhir): Think Globally, Act Locally (2015 – 2016) When English Rings a Bell (2015 – 2016) 	

- 3. Penilai Buku Ajar Bahasa Inggris (2014)
- 4. Penilai Buku Ajar Bahasa Inggris (2013)
- 5. Penilai Buku Ajar Bahasa Inggris SMP dan SMA (Juli 2005)

Judul Penelitian dan Tahun Terbit (10 Tahun Terakhir): Tidak ada

Profil Editor

Nama Lengkap : Yunita Farlina, S.S. Telp. Kantor/HP : 022 5226063/085724635358 E-mail : farlina.yunita7676@yahoo.co.id Akun Facebook : -Alamat Kantor : Jalan Pasirwangi No.1 Pasirluyu Soekarno Hatta, Bandung Bidang Keahlian: Bahasa Inggris

Riwayat Pekerjaan/Profesi dalam 10 Tahun Terakhir:

- 1. 1999 sekarang : Editor
- 2. 2006 sekarang : Penulis Bahasa Inggris

Riwayat Pendidikan Tinggi dan Tahun Belajar:

1. S1: Fakultas Sastra, Jurusan Bahasa dan Sastra Inggris, Program Studi Linguistik, Universitas Padjadjaran (UNPAD) Bandung (1994-1999)

Judul Buku yang Pernah Diedit (10 Tahun Terakhir):

- 1. Buku Bahasa Inggris SMA kelas X, XI, XII KTSP (2008)
- 2. Buku Tematik SD kelas I, II, IV, dan V, Penerbit Grafindo Media Pratama (2017)
- 3. Buku English Skills for the Future, Bahasa Inggris Peminatan SMA kelas X, XI, XII, Penerbit Grafindo Media Pratama (2017)
- Buku Brilian Bahasa Inggris SMP kelas VII dan VIII, Penerbit Grafindo Media Pratama (2017)

Profil Ilustrator

Nama Lengkap :	Rio Ari Seno S.Sn.
Telp. Kantor/HP :	0856 9754 4072
E-mail :	rio2161987@gmail.com
Akun Facebook :	www.facebook.com/rio.ari.seno
Alamat Kantor :	Jl. Palmerah Barat No. 8, Jakarta 12210
Bidang Keahlian:	llustrasi & Desain Grafis

Riwayat Pekerjaan/Profesi dalam 10 Tahun Terakhir:

- 1. Desainer Grafis Majalah Tempo (2014-Sekarang)
- 2. Freelance Graphic Designer & Ilustrator (2008–2013)

Riwayat Pendidikan Tinggi dan Tahun Belajar:

• S1: Desain Desain Komunikasi Visual (Peminatan ilustrasi) Institut Kesenian Jakarta

Judul Buku yang Pernah Dibuat Ilustrasi (10 Tahun Terakhir):

• Makhluk Mitos Dunia Air

